

2ND HALF YEARLY MONITORING REPORT

OF

INDIAN INSTITUTE OF EDUCATION, PUNE

(MONITORING INSTITUTION)

ON

MID DAY MEAL SCHEME

FOR THE U.T. OF DADRA AND NAGAR HAVELI

PERIOD: 1ST **OCTOBER, 2014 TO 31**ST **MARCH, 2015**

DISTRICTS COVERED

1. DADRA AND NAGAR HAVELI

Contents

Sr. No.	Title	Page No.
	Foreword	3-3
	Acknowledgement	4-4
1	Chapter 1: General Information	5-7
2	Chapter 2: District Summary of the School Report of MDM	8-14
3	Chapter 3: Half Yearly Monitoring Report of MDM for District 1. Dadra and Nagar Haveli	15-41
4	School List with DISE Code and Selection Criteria	42-42

FOREWORD

Indian Institute of Education, Pune Monitoring Institute in charge of monitoring of U.T. of Dadra and Nagar Haveli feels privileged to be one of the Monitoring Institution across the country for broad based monitoring of MDM activities.

This is the 2nd half yearly report for the year 2014-15 and is based on the data collected from U.T. of Dadra and Nagar Haveli.

I hope the findings of the report would be helpful to both the Govt. of India and the U.T. of Dadra and Nagar Haveli to understand the grass root level problems as well as achievement and functioning of MDM in the Union Territory and to plan further necessary interventions.

In this context, I extend my hearty thanks to Shri. M.S. Kamble, Nodal Officer, Monitoring MDM and his team members who have rendered a good service by taking pains to visit the schools located in the most inaccessible areas and preparing the report in time. I am extremely thankful to the authorities of the Union Territory office and the district offices for their unhesitating cooperation during the time of data collection.

Narayan Desai

Member Secretary, Indian Institute of Education 128/2 J.P. Naik Path, Kothrud, Pune- 411 038

Acknowledgement

The Union Territory of Dadra and Nagar Haveli comprising 72 villages including Silvassa and Amli, the Census Town, form a single district and single tahsil Union Territory. This report has been prepared for the Union Territory of Dadra and Nagar Haveli reporting the progress of Mid-day meal programme in U.T. of Dadra Nagar Haveli up to March, 2015. This report has been prepared on basis of the data collected from 40 schools that have been selected on the basis of criteria given by the Govt. of India.

We are grateful to Shri. Gauravsinh Rajavat (IAS), Collector and Chairman of SSA of U.T. of Dadra and Nagar Haveli, Shri. Ved Prakash, Chief Executive Officer and State Project Director, Sarva Shiksha Abhiyan, Union Territory of Dadra and Nagar Haveli, Shri. Jayeshbhai Bhandari, District Education Officer (Academic) and many other officials and individuals at the district level who extended immense co-operation in the monitoring work. Dr. Satish Patel, Coordinator Shri. Prakash Solanki CRC Rakholi and all CRCCs extended great co-operation with respect to the actual visits to the schools. The Chairperson of SMCs, headmasters, and the teachers at village level were very helpful.

We also thankful to Govt. of India Officials, Additional Secretary (SE&L), Director and Deputy Secretary, Under Secretary, Department of School Education & Literacy, Ministry of Human Resource Development, New Delhi-110001 for providing an opportunity to undertake monitoring activities of MDM and providing funds.

We also thankful to The Project Manager, Senior Consultant (Monitoring) MDM, New Delhi looking after the Monitoring Institution activities and their staffs for continues support and valuable guidance from time to time.

We are grateful to the Honorable Chairman and Honorable Member Secretary, BoT, IIE for inspiring us to undertake this study and made valuable suggestions from time to time.

We thank all those who have helped us in this field study directly or indirectly. We are grateful to them all.

Pune 24th April, 2015 M. S. Kamble Nodal Officer of M.I SSA & MDM Monitoring

2nd Half Yearly Monitoring Report of Indian Institute of Education, Pune on MDM for U.T. of DADRA & NAGAR HAVELI for the period from 1st October, 2014 to 31st March, 2015

1. General Information

Sr.	Information	Details					
No.							
1.	Period of the report	1 st October, 2014 to 31 st March 2015					
2.	No. of Districts allotted	01	01				
3.	District's name	Dadra ar	nd Nagar	Haveli			
4.	Month of visit to the Districts / Schools	(Inform	ation is t	to be g	jiven district		
	wise)						
4.1	District 1: Dadra and Nagar Haveli	20-26 Fe	ebruary, 2	015			
5.	Total number of elementary schools	S. No	District	/	of schools		
	(primary and upper primary existing in the	1	Dadra	PS 296	UPS 127		
	district Information is to be given district		Nagar	290	127		
	wise		Haveli Total	296	127		
	i.e District 1, District 2, District 3 etc.)		TOLAI	290	127		
6.	Number of elementary schools monitored	S. No	District		of schools		
	(primary and upper primary to be counted	1	Dadra	PS 19	UPS 21		
	separately)		Nagar				
	Information is to be given for district-wise		Haveli Total	19	21		
	i.e District 1, District 2, District 3 etc)		1000				
7.	Types of school visited						
a)	Special training centers (Residential)		U.T has not yet started				
b)	Special training centers (Non Residential)		U.T has not yet started				
c)	Schools in Urban areas	6					
d)	School sanctioned with Civil works		3				
e)	School from NPEGEL Blocks	Not applicable					
f)	Schools having CWSN	3					
g)	School covered under CAL programme	3					
h)	KGBVs			1			
8.	Number of schools visited by Nodal Officer	12					
	of the Monitoring Institute						
9.	Whether the draft report has been shared			Yes			

	with the SPO : YES / NO	
10.	After submission of the draft report to the	Nil
	SPO whether the MI has received any	
	comments from the SPO: YES / NO	
11.	Before sending the report to the GoI	Yes
	whether the MI has shared the report with	
	SPO: YES/NO	

12. Selection procedure for schools.

As per the Terms of Reference for Monitoring of SSA and MDM Programme by the Monitoring Institutes (2013-15), the following procedure was carried out for the selection of 40 schools in the district.

The U.T. authorities were approached by the monitoring institute and they were informed about the monitoring work assigned to the said institute. Similarly, the selection criteria fixed by the SSA and MDM authorities at the national level were communicated to them, along with the monitoring visit plan for the district. The U.T. authorities were requested to instruct the district authorities about the same and also to provide necessary information and arrangements. Accordingly the correspondence and discussion was started on telephone with DPO. A visit plan along with selection criteria of the schools was sent well in advance to the DPO.

Before conducting a visit, a meeting was organized at the district headquarter with the help of the district authorities to select the schools. This meeting was attended by the District authorities, BRC coordinator, CRCCs working at the district and block and field investigators. The list of 40 schools prepared by the BRCCs and CRCCs and visit plan was discussed with the District Education Officer and finalized.

The selection of schools was done as per the criteria given by GoI. However, it was realized during the monitoring visits that for same schools, more than one criterion were applicable. In such cases the respective school was assessed on all applicable criteria.

13. Selection Criteria for Schools

As suggested in the ToR the selection of 40 schools to be visited was made on the basis of the given criteria.

- (a) Higher gender gap in enrolment
- (b) Higher proportion of SC/ST students
- (c) Low retention and higher dropout rate
- (d) The school has a minimum of three CWSN
- (e) The habitation where the school is located at has sizeable number of out of school children
- (f) The habitations where the school is located at witnesses in-bound and out-bound seasonal migration
- (g) The ward/ unit of planning where the school is located at is known to have sizeable number of urban deprived children
- (h) The school is located in a forest or far flung area
- (i) The habitation where the school is located at witnesses recurrent floods or some other natural calamity
- (j) Pupil teacher (PTR) at school level
- (k) School covered under CAL Programme
- (I) School sanctioned with civil works in current year.
- (m) School from NPEGEL blocks.
- (n) KGBV

Chapter 2

District Summary of the School Report of MDM

1.	AVAILABILITY & DELIVERING FOOD GRAINS TO SCHOOL:
	(i) Maintenance of buffer stock
	In U. T. of Dadra and Nagar Haveli, rice is provided by U.T. Govt. through FCI and
	ingredients are provided by contracted agency named Nimit Foundation. It was observed
	that in all 39 schools (100%) the buffer stock of one month was maintained up to MI visit.
	It was reported that the rice was delivered at the doorstep in 36 schools (92.31%) but it
	was not supplied at the door step of 3 schools (7.69%). It was observed that the
	ingredients were delivered at the doorstep in all sampled schools (100%). Food grains
	were observed by MI and found good in all 39-sampled schools (100%).
	It was reported that the quantity of food grains is being supplied as per the indicated
	weight in 39 schools (100%). It was reported that food grains are being released after
	adjusting the unspent balance in 34 schools (87.18%) and food grains are not released
	after adjusting unspent balance in 5 (12.82%) schools.
2.	TIMELY RELEASE OF FUNDS
	U.T. had released funds up to December 2014 in the month of Sept. 2014 throughout the
	schools. From the month of January 2015 ingredients and vegetables are provided by
	contracted agency. U.T had paid him after completing the month so UT has not released
	funds to the schools from Dec 2014 to purchase ingredient and vegetables.
3.	AVAILABILITY OF COOKING COST:
	All the sampled schools had received cooking cost regularly up to December 2014. But now
	has U.T had appointed contractor to supply ingredients and vegetables and gas is provided
	through gas agency so cooking cost is not given to schools. The cooking cost is provided
	on monthly basis to the contractor. There is not delay in receiving the total cooking cost in
	all the sample schools (100%). The cooking cost is paid to the contractor after completion
	of the month. Total number of children who were taking meal is taken from the schools
	and paid the amount to the contractor. It was observed that all the schools had received
	vegetable ingredients and pulses form appointed contract agency. He receives the amount
	after calculation of amount after one month. The cooking cost is paid to the contractor by
	crediting in his bank accounts by DPO.

4.	Availability of Cook-cum-helper
	In the 39 sample schools, cooks and helpers were appointed by the SMC and were given
	approval by district panchayat. Cook-helpers were appointed in all 39-sample schools they
	cook and serve the meal daily. It was noticed that in all 39 schools total 143 cooks cum
	helpers were appointed. Cook-helper were appointed in 38 schools as per the norms laid
	down by the Govt., in 1 school less number of cook cum helpers were appointed.
	In all schools, Rs 111.40 per day per person is paid to cook/helper.
	It was observed in all 39 schools (100%) that the cook/ helpers were received their
	honorarium through bank. It was found in all the schools that the cooks and helpers were
	not getting their remuneration regularly. They are getting their remuneration late by 2 to 3 months.
	143 cook-cum helpers out of it 17 (11.89%) male and 126 (88.11%) were appointed in 39
	schools. MDM recipe booklet was not prepared and published by department; so it was not
	available in any school, cook- cum helpers was not aware about various recipes. In all 39
	sample schools cook cum helpers had not been received the training about cooking
	procedure or cooking in hygienic condition. Cook -cum helpers cook the meal and serve it
	in all 39 schools. Centralized kitchen/NGO was not providing food to any school in UT of
	DNH. It was observed that health check up of cook-cum helpers was done in 19 schools
	and it was not done in 20 schools up to the MI visit.
5.	REGULARITY IN SERVING MEAL:
	39 sample schools were visited on the basis of criteria given by the given by the Govt. of
	India. In all the 39 schools (100%), the meal was cooked in school so they were serving
	daily hot cooked meal to the students. As per MDM record, in all 39 schools (100%) meal
	was served regularly and any interruption was not took place in any schools.
6.	QUALITY & QUANTITY OF MEAL :
	In 36 schools, (92.31%) quality of food was good, in 03 schools (7.69%) it was average. In
	all 36 schools (92.31%), the quantity of meal per child was enough and in 03 (7.69%)
	schools the quantity of meal (Rice) was not enough as per norm. In 38 schools (97.44%).
	It is observed by MI that the quantity of vegetables was used as per norms. Vegetables like
	cabbage, Potato, and tomato were using while prepares the meal. It was found that double
	filtered iodized salt is used in all 39 schools (100%).
	It was observed that (100%) all children in 39 schools were having the meal and most of
	them were happy with meal. There is variety in menu eatables like sukadi, eggs and fruit
	salad are newly included in meal so the quality and taste of meal was quite good so the students were happy with it. For measuring the quantity of food in 5 schools (12.82%)

	were using electronic weight machine is used and 2 schools (5.13) spring weight machine.					
	32 schools (82.05%) were using unauthorized things like the tin/plastic pot or something					
	like that for measuring the quantity of food.					
7.	VARIETY OF MENU:					
	Menu has been decided by district committee constituted under chairmanship of the Chief					
	Executive Officer of District Panchayat. The selected menu is distributed to schools all over					
	the district. In all 39 schools, (100%) weekly menu has been displayed at a place					
	noticeable to the community. According the menu the meal was prepared at school. The					
	uniformity was observed in 33 schools. The uniformity was not observed in 6 schools. In 36					
	schools variety of food was prepared as per given in the prescribed new menu such as rice,					
	dal, Lapsi, Sukadi,, Green Salad and seasonal locally available vegetables were used in Mid-					
	day Meal. The vegetables, ingredients pulses are provided by contracted agency. 38					
	schools are using potato, tomato and cabbage in meal.					
8.	DISPLAY OF INFORMATION (Right to Education Act, 2009)					
	The details of the purchasing and utilizing of ingredients were not displayed in any school.					
	No. of children who got MDM was displayed in 7 schools and not displayed in 32 schools.					
	Cooking cost received used and balance was not displayed in any school. Weekly menu was					
	displayed in all the 39 schools. It was displayed as per Right to education act in only 24					
	schools It was found that in only 35 schools (89.74%) MDM logo was displayed at a					
	noticeable place outside of the school.					
9	TRENDS:					
	8549 (Boys 4243 & girls 4306) students were enrolled in the school and all of them were					
	opted for the Mid-day-Meal. Total 6651 (Boys 3189 & girls 3462) (77.80%) children were					
	present on the day of visit. As per MDM Register Total 6456 (Boys 3140 & girls 3316)					
	(97.07%) children availing mid day meal. Total 6399 (Boys 3106 & Girls 3293) (99.12%)					
	children were taking mid-day meal as per head count on the day of visit. Total 6788 (Boys					
	3343 & Girls 3445) (79.40%) Children availed MDM on the previous day.					
10.	SOCIAL EQUITY:					
	In 39 schools (100%), the students used to sit in school verandah and the cook and helper					
	were serving the food. U.T. Govt. provided cloth strips to some schools. MI has observed					
	that in U.T. cloth strips were available in 27 schools (69.23%) and in these schools (100%)					
	cloth strips are using at the time of taking food. Any kind of discrimination in gender, caste					
	and community was not observed in any school.					

11.	CONVERGENCE WITH OTHER SCHEMES :							
	11.1 Sarva Shiksha Abhiyan							
	All the children were attending the school because they / their parents wanted them to							
	learn. SSA had provided various funds under various activities to support the quality of							
	education.							
	11.2 School Health Programme							
	It was noticed that 35 schools (89.74%) had maintained the Health Card for each child.							
	Health card were not available in 4 schools (10.26%). The annual health check up was							
	done in all 39 schools in current year up to MI visit. Weekly Iron, vitamin A and IFA tablets							
	were provided in 39 schools. In some schools, stock of tablets was more than the strength							
	of the students. NRHM has distributed the medicine through PHC in all schools. Height and							
	weight of each child was checked at the time of health check-up programme. No any							
	Medical emergency or referral service instance was observed during the period of							
	monitoring. First aid medical kit was available in all 39 schools (100%). Dental & Eye							
	check-up was done at the time of health check up in all schools.							
	11.3) Drinking water and sanitation programme							
	33 schools (84.61%) have drinking water facility of Jal swaraj yojana or tap water/hand							
	pump was provided by water and sanitation department.							
	11.4 MPLAD/ MLA Scheme							
	5 schools were benefited under MPLA/MLA scheme. They provided water R.O. plant for							
	purification of water to school.							
	11.5 Any other department/ Scheme							
	Most of the schools run by District panchayat, which were run under Rural/Urban							
	development department. These departments provide land, school building and other							
	physical facilities.							
12.	INFRASTRUCTURE:							
	12.1 Kitchen cum store							
	It was observed that kitchen shed was available in 12 schools (30.77%) and kitchen shed							
	was not available in 27 schools (62.23%). Out of 12-kitchen sheds only 9 kitchen sheds							
	were adequate and used for cooking, in 3 schools kitchen shed was small in size. In 27							
	schools (69.23%) Kitchen sheds were not sanctioned. In 12 schools, separate kitchen shed							
	was available. Out of it, 9 schools were using kitchen shed. Food was cooked in the Open							
	Yard in 3 schools (7.59%) in Unutilized Classroom in 18 schools (38.46%), in 3 schools in							

Veranda, in temporary shed in 4 schools and in unused teacher's quarter in 1 school (2.56%).

It was found that food grains/other ingredients being stored in 6 kitchen shed (15.38%), in unutilized spare classroom in 21 schools, (53.85%), in Classroom of 10 schools (25.64%), in school office in 1 school (2.56%) and unused teacher's quarter in 1 school.

12 schools (20.0%) have kitchen sheds but 9 kitchen sheds were used and it was found in hygienic condition, in 25 schools cooking place was in hygienic condition and 5 schools coking place was unhygienic.

It is the best thing that in 39 schools (100 %) L.P.G. was used as fuel to prepare the Midday Meal.

12.2 Kitchen Devices

In 37 schools (94.87%), have an adequate number of utensils and 02 schools (5.13%) have not adequate number of utensils. U.T of DNH has now provided additional menu i.e Sukadi and lapsi. For it appointed contractor is providing essential additional utensils to same schools. It is observed by MI that the contractor is providing utensils to school one by one. Adequate utensils were available in 37 schools. 12 schools utensils were provided under MDM scheme. U.T. Govt. of Dadra and Nagar Haveli had provided adequate number of eating plates under MDM scheme throughout the districts. MI observed that eating plates were available for all the children in 37 schools but not for all the children in 2 schools. U.T. had provided glasses in all schools to drink water but in some schools, the glasses were not used at the time of taking meal.

12.3 Availability of storage bins

Store bins were available in 39 schools. Adequate numbers of storage bins were available in 36 schools. District Panchayat had provided storage bins to the schools under MDM scheme.

12.4 Toilets in the schools

In all 39 schools (100 %) toilets were in use and were cleaned and maintained properly the post of regular sweeper was sanctioned on the daily basis and the sweepers are appointed in all the school in Dadra and Nagar Haveli.

12.5 Availability of portable water

37 schools have their own source of portable water for cooking and drinking but in 2 schools, water was stored in vessel.

	12.6 Availability of fire extinguisher
	It was observed that in 39 schools (100 %) fire fighting system was available and out of
	them in 37 schools (94.87%) extinguishers were found in working condition.
	12.7 IT infrastructure available at school level
	39 schools were visited by MI, out of these 14 schools (35.90%) have 85 computers.
	Internet connection was available only in 2 schools (14.29%).
13.	SAFETY & HYGIENE:
	Out of 39 schools, in 19 schools (48.72%), the safety aspects were good; in 20 schools
	(51.28 %) it was fair.
	Out of 39 schools, in 21 schools (53.85%), general impression about the Hygienic condition
	of kitchens environment was good; in 18 schools (46.15%), it was fair. It was observed
	that in 36 (92.31 %) schools, students were encouraged to wash their hands before and
	after eating food. It was observed that in 36 schools (92.31 %) the children were taking
	meals in a disciplined manner. It was observed that in all schools the children were
	encouraged to use water carefully while washing hands and dishes. At present cooking
	process, storage and system of fuel was safe in all 39 schools and not posing any fire
	hazard in any school.
14.	COMMUNITY PARTICIPATION AND AWARENESS:
	Frequency of supervision and monitoring of MDM by the parents and SMCs was found
	inadequate. All the village community members are working in their field for the whole day
	and they are busy in field or in daily chores. It was found that out of 39 schools in only 7
	schools (17.95%) roster was maintained by the community members for supervision. Head
	master/Teachers monitor the MDM, but there is not daily supervision or monitoring by
	committee members or parents. As per RTE, the record of MDM was not displayed in most
	of the schools. 269 meetings were held in 39 schools and out of them in 107 meetings
	(39.78%) the issue of MDM was discussed 39 schools
15.	INSPECTION & SUPERVISION
	Inspection register/ visit book was available in all the 39 (100%) schools. Funds under
	management, monitoring and evaluation had not delivered to schools by DNH govt. DNH
	Govt. has appointed AEO in 2014-15 to monitor the schools. In all schools the Mid-day
	Meal programme was inspected regularly either by the teachers or by the headmasters. In
	39 schools (97.5%), the cluster level officials inspected it. In 23 schools (57.5%), the Block
	Education Officials inspected it. In 11 schools (27.5%), the District level officers inspected
	it.

IMPACT
It was reported through 39 schools (100%) that the Mid-day Meal programme has helped
to improve the enrolment. The mid-day meal programme had helped to improve the
attendance in 39 schools (100%). It is unique contribution of MDM for enduring learning.
In 36 schools (92.31%) variety in the food preparation, as given in prescribed menu such
as rice, dal and vegetables salad, sukadi, eggs, and fruits, was found in use in Mid-day
Meal. It means nutritional status is improved because of the meal provided by the
department.
Any other issues relevant to MDM implementation
Only rice was supplied to schools through FCI. Pulses, condiments Vegetables and other
material were provided by contracted agency so it helped to improve the quality of meal as
well as reduce the burden of the teachers to purchase material from shop.
Though U.T of Dadra and Nagar Haveli has appointed cook cum helpers as per the norms
laid by the Govt. of India. In addition to it 1 waterman and 1 sweeper was also appointed
in each school by DNH authorities themselves.
U.T of Dadra and Nagar Haveli had provided many infrastructural facilities to the schools,
which are praiseworthy. However, most of the schools do not have kitchen shed. At
present in most of the schools, the food is prepared in spare classrooms, verandha, used
teacher quarters and under the stair case etc but it is unsafe. Therefore, it is suggested to
provide kitchen shed to each school as early as possible.
GRIEVANCE REDRESSAL MECHANISM
No any kind of redresses mechanism had observed in the district. There was no Toll free
number at district / Block/ school level in the UT. Up to ml visit, The DNH authorities
admitted that the provision of toll free number will be provided very soon.

Chapter 3

2nd HALF YEARLY MONITROING REPORT OF MDM For District 1: U. T. of Dadra and Nagar Haveli

(i)	Period of the Report	01-10-2014 to 31-03-2015
(ii)	Date of visit to the District/Schools	20-3-2015 to 26-3-2015

	General Info	ormation							
	MI has visited	40 schools in L	J. T.	Of D	adra and Nagar Haveli	It consists 39 s	schools	and 1 KGB	
	Khanvel.								
	AVAILABILITY & DELIVERING FOODS GRAINS TO SCHOOL:								
	(i) Maintenance of buffer stock								
	In U. T. of Dad	dra and Nagar H	laveli	i, rice	is provided by U.T. Gov	vt. through FCI	and in	gredients ar	
provided by contracted agency named Nimit Foundation. It was observed that in all 39 se						ll 39 schoo			
	(100%) the but	ffer stock of one	mon	nth wa	as maintained up to MI v	isit.			
	Table.1.1 Regular maintenance Buffer stock								
	Response	No. of schools	%						
	Yes	39	100						
	No	00	0.00)					
	(ii) Delivery	of food grain a	at th	e sch	nool				
	It was reported	d that the rice v	vas d	leliver	red at the doorstep in 3	6 schools (92.3	1%) ar	nd but it wa	
not supplied at door step of 3 schools (7.69%) (P.S Khoripada Dapada P.S Ranpada Dudhani &					lhani & U.P.				
	Kaucha Dudhani) because these schools are situated in interior area. DPO said that the amoun paid to the schools for carrying the food. It was observed that the ingredients were delivered at								
						area. DPO said	that th	ne amount i	
		,							
	paid to the sch	ools for carrying	g the	food.					
	paid to the sch doorstep in all	ools for carrying	g the	food.					
	paid to the sch doorstep in all s 1.2 Delivery of ri	ools for carrying sampled schools ce & ingredients) the (100	food.)%).	. It was observed that th	ne ingredients w	vere del		
	paid to the sch doorstep in all s 1.2 Delivery of ri Delivery of Rise	ools for carrying sampled schools ce & ingredients No. of schools	g the 5 (100 5 9	food.)%). %	It was observed that the Delivery of Ingredients	ne ingredients w	vere del		
	paid to the sch doorstep in all s 1.2 Delivery of ri Delivery of Rise Yes	ools for carrying sampled schools ce & ingredients No. of schools 36) the (100 s 9	food.)%). % 2.31	It was observed that the Delivery of Ingredients	No. of schools	vere del % 100		
	paid to the sch doorstep in all s 1.2 Delivery of ri Delivery of Rise Yes No	ools for carrying sampled schools ce & ingredients No. of schools 36 03	y the (100 s 9 9 7	food.)%). %	It was observed that the Delivery of Ingredients	ne ingredients w	vere del		
	paid to the sch doorstep in all s 1.2 Delivery of ri Delivery of Rise Yes No (iii) Quality	ools for carrying sampled schools ce & ingredients No. of schools 36 03 of food grains	y the s (100 s 9 9 7	food. 0%). % 92.31 7.69	It was observed that the Delivery of Ingredients	No. of schools 39 00	vere del % 100 00		
	paid to the sch doorstep in all s 1.2 Delivery of ri Delivery of Rise Yes No (iii) Quality	ools for carrying sampled schools ce & ingredients No. of schools 36 03 of food grains	y the s (100 s 9 9 7	food.)%). % 92.31 7.69 d four	It was observed that the Delivery of Ingredients Yes No	No. of schools 39 00	vere del % 100 00		
	paid to the sch doorstep in all s 1.2 Delivery of ri Delivery of Rise Yes No (iii) Quality Food grain wer	ools for carrying sampled schools ce & ingredients No. of schools 36 03 of food grains e observed by M	y the s (100 s 9 9 7 11 and	food.)%). // /2.31 7.69 d four	It was observed that the Delivery of Ingredients Yes No	No. of schools 39 00	vere del % 100 00		
	paid to the sch doorstep in all s 1.2 Delivery of ri Delivery of Rise Yes No (iii) Quality Food grain wer Response	ools for carrying sampled schools ce & ingredients No. of schools 36 03 of food grains e observed by M No. of schools	y the s (100 s 9 9 7 11 and %	food.)%). // /2.31 7.69 d four	It was observed that the Delivery of Ingredients Yes No	No. of schools 39 00	vere del % 100 00		

	(IV) Quantity	of food grain	supplied	1				
	It was reported that the quantity of food grains is being supplied as per the indicated weight in 39							
	schools (100%).But it was observed that most of the schools have not weighing machine to weigh							
	the food grains	not grains. The	school c	ounts the goods bags and calculate the supplied food. So it is				
	suggested that	the accuracy of	weight c	f the food should be observed by SMC.				
	Table.1.4 Quantity of food grains supplied							
	Response	No. of schools	%					
	Yes	39	100					
	No	00	00					
	(v) Release o	f food grains a	fter adj	usting the unspent balance				
	It was reported	that food grains	s are bei	ng released after adjusting the unspent balance in 34 schools				
	(87.18%) and	food grains are	not rele	ased after adjusting unspent balance in 5 (12.82%) schools				
		-		di) Silvassa, C.P.S (Guajarati) Khanvel, C.P.S Athol, U.P.S				
			•	for 2 month in some schools.				
	Table.1.5 Releas		. o nacu					
	Response	No. of schools	%					
	Yes	34	87.18					
	No	5	12.82					
2.		EASE OF FUN						
	Releasing of t	funds to Distric	ct/block	x/school				
	U.T. had release	sed funds up to	Decemb	er 2014 in the month of Sept. 2014 throughout the schools.				
	From the mont	ths of January 2	015 in g	radients vegetables are provided by contracted agency. U.T				
	had paid him a	fter completing t	he mont	h. So UT has not released funds to the school from Dec 2014				
3.	AVAILABILI	ΤΥ ΟΓ COOKI	NG COS	ST:				
	, , ,	in delivering o						
	All the sample	ed schools had	received	d cooking cost up to December 2014. U.T has appointed				
	contractor to provide ingredients and vegetables and gas is provided through gas agency, so cooking							
	cost is not given to schools. The cooking cost is provided on monthly basis to the contractor.							
	cost is not give	n to schools. The	e cooking	g cost is provided on monthly basis to the contractor.				
	_	n to schools. The arity in receiving c	-					
	_		-					
	Table.3.1. Regula	arity in receiving c No. of schools 39	ooking co					
	Table.3.1. Regula	arity in receiving c	ooking co					
	Table.3.1. Regula	arity in receiving c No. of schools 39 00	ooking co <u>%</u> 100 00	in advance				
	Table.3.1. Regula Response Yes No (ii) Extent of	arity in receiving c No. of schools 39 00 delay in receiv	ooking co % 100 00 ing coo	in advance				
	Table.3.1. Regula Response Yes No (ii) Extent of There is not d	Arity in receiving c No. of schools 39 00 delay in receiv lelay in receiving	ooking co <u>%</u> 100 00 ing coo g the to	king cost tal cooking cost in the all the sample schools (100%).The				
	Table.3.1. Regula Response Yes No (ii) Extent of There is not d cooking cost is	Arity in receiving c No. of schools 39 00 delay in receiving belay in receiving paid to the con	ooking co <u>%</u> 100 00 ing coo g the to tractor a	in advance				

	Table.3.1. D	elay in receiving	cooking c	cost
	Response	No. of schools	%]
	Yes	0	0	
	No	39	100	
	(iii) In ca	ase of delay, I	how sch	ool/implementing agency manages
	It was obs	erved that all t	he schoo	ols had received vegetable ingredients and pulses form appointed
	contract ag	jency. He had i	received	the amount after calculation of amount after one month. For time
	being, he r	manages to pro	ovide mat	terial. The quality of ingredient, pulses supplied by the contractor
	was found	good.		
	(iv) Mod	e of cooking	cost	
	The cookin	g cost is paid to	o the con	ntractor by crediting in his bank accounts by DPO.
	Table.3.3. P	ayment of cookir	ng cost	
	Mode of pa	ayment No. of	f schools	%
	Cash		0	0.00
	Bank		39	100.0
4.	Availabili	ity of Cook-c	um-hel	lper
		-		cook-cum-helper
	In the 39 s	ample schools,	cooks ar	nd helpers were appointed by the SMC and were given approval by
	district pan	•		
	(ii) Metho	d used to ser	ve meal	l if cook -cum-helper not appointed
	Cook-helpe	ers were appoin	ted in all	39-sample schools they cook and serve the meal daily.
	(iii) Nur	nber of cooks	and hel	Ipers engaged in the school
	It was noti	ced that in all 3	39 schoo	ols total 143 cooks cum helpers were appointed. Cook-helper were
	appointed	in 38 schools a	s per the	e norms laid down by the Govt., in 1 school (C.P.S Hindi medium,
	Silva's) less	s number of coo	ok cum h	helpers were appointed and in 17 schools 26 cook cum helper were
	appointed i	in excess.		
	(iv) Ho	norarium pai	d to coo	oks cum helpers
	In all schoo	ols, Rs 111.40 p	per day p	per person is paid to cook/helper. It was observed in 2 schools that
	SMC had a	ppointed exces	s numbei	r of cooks cum helpers but the approval was not given to them by
	the departr	ment.		

No 1	Name of the School	Appointed Cook/Helper	Enrolment	Honorarium	Remark
	P.S. Kakadiya Falia Amli	2	60	111.40 per day	Cook/
2	P.S Patelfaliya	2	30	111.40 per day	Helper a
3	C.P.S. Athol	3	165	111.40 per day	per norn
4	P.S Dhodhfalia	2	75	111.40 per day	
5	P.S. Parsipada	2	52	111.40 per day	
6	P.S. Holifalia	2	24	111.40 per day	-
7	U.P.S. Dolara	3	212	111.40 per day	-
8	P.S Karajgaon Khadipada	2	51	111.40 per day	-
9	P.S Ghodeamba Kheradi	2	18	111.40 per day	-
10	P.S. Khadipada	2	42	111.40 per day	-
11	C.P.S Kharadpada	5	368	111.40 per day	-
12	U.P.S Bordanpada	2	47	111.40 per day	-
13	P.S Pareshpada	2	90	111.40 per day	-
14	P.S (Marathi) Khoripada	2	<u> </u>	111.40 per day	-
14	P.S Patelpada	2	54	111.40 per day	-
15	P.S. Gavanpada	2	28	111.40 per day	-
10	P.S. Uplamedha	1	<u></u> 9	111.40 per day	-
17	P.S. Ranpada	1	19	111.40 per day	
	•	2	<u> </u>		-
19	P.S. Loharmal	2	<u> </u>	111.40 per day	-
20	P.S Murdolpada			111.40 per day	-
21	P.S.Khokarpada	2	41	111.40 per day	
22	C.P.S. (Gujrathi Medium) Silvassa	8	618	111.40 per day	Excess
23	C.P.S (Marathi Medium) Silvassa	12	976	111.40 per day	Number
24	C.P.S Sill	5	330	111.40 per day	Cook Help
25	C.P.S. Amboli	5	306	111.40 per day	
26	P.S. Velugam Patelpada	3	53	111.40 per day	-
27	C.P.S Morkhal	4	262	111.40 per day	
28	U.P.S Akalbara	7	273	111.40 per day	-
29	P.S Borsapada	3	26	111.40 per day	-
30	U.P.S Tighra	3	145	111.40 per day	-
31	U.P.S Demani	3	140	111.40 per day	-
-	U.P.S Karad	4	203	111.40 per day	-
33	C.P.S Dapada	7	483	111.40 per day	-
34	C.P.S (Gujrati Meduim), Khanvel	7	363	111.40 per day	-
35	U.P.S Chikhaldapada	3	152	111.40 per day	-
36	P.S. Khutali Khathiyapada	3	26	111.40 per day	
37	U.P.S Kaucha	4	181	111.40 per day	-
38	U.P.S Sindoni	4	216	111.40 per day	
-	C.P.S (Hindi Medium) Silvassa	15	2185	111.40 per day	Less
40	K.G. B.V Khanvel	NA	43	NA	NA

In Dadra and Nagar Haveli population of ST, community is very high so they are appointed in large scale as cook-cum helpers in the schools. Social composition of cook-cum helpers as (96.73%) belong to S.T. community, 01 (0.65%) belongs to S.C, 03 (1.96%) belong to community, 01 (0.65%) belongs to General. Table.4.1.Social composition of cooks, helpers (% of schools) Gender No SC ST VINT Musim OBC Other Female 126 01 121 00 03 00 01 Total 143 01 138 00 03 00 01 % 0.65 96.50 00 2.10 00 0.70 U 140 0 1 00 0 00 0.70 Cuili Training module to cook-helper MDM recipe booklet was not prepared and published by department; so it was not available school, cook- cum helpers was not aware about various recipes. Menu is already deci department. Sukadi was newly included in menu and cooks were preparing the item in mos schools. But it was observed that in some schools it was not prepared because training v given to them. According to the menu, meal was available most of in the schools. (ix)Training of cook-cum-helper In all 39 sample schools cook tum helpers had not been received the training about procedure or cooking in hygienic condition. (x) In case meal is prepared & transport at centralized kitchen/NGO, whether helper engaged to serve the meal? Cook -cum helpers cook the meal and serve it in all 39 schools. Centralized kitchen/NGO, whether		cum helpe	rs out of it	17 (11.89%) r	nale and 126 (88.11	L%) were appo	inted in 39 s
large scale as cook-cum helpers in the schools. Social composition of cook-cum helpers as (96,73%) belong to S.T. community, 01 (0.65%) belongs to S.C, 03 (1.96%) belong to community, 01 (0.65%) belongs to General. Table.4.1.Social composition of cooks, helpers (% of schools) Gender No SC ST VINT Muslim OBC Other Female 126 01 121 00 03 00 01 Male 17 00 17 00 00 00 00 Total 143 01 138 00 03 00 01 % 0.65 96.50 00 2.10 00 0.70	In Dadra a	and Nagar	Haveli popu	ulation of ST, c	ommunity is very hi	gh so they are	appointed in
(96.73%) belong to S.T. community, 01 (0.65%) belongs to S.C, 03 (1.96%) belong to community, 01 (0.65%) belongs to General. Table.4.1.Social composition of cooks, helpers (% of schools) SC ST VJNT Muslim OBC Other Female 126 01 121 00 03 00 01 Male 17 00 017 00 00 00 00 % 0.65 96.50 00 2.10 00 0.70 University 0.65 96.50 00 2.10 00 0.70 Vilij Training module to cook-helper MDM recipe booklet was not prepared and published by department; so it was not available school, cook- cum helpers was not aware about various recipes. Menu is already deci department. Sukadi was newly included in menu and cooks were preparing the item in mos schools. But it was observed that in some schools it was not prepared because training we given to them. According to the menu, meal was available most of in the schools. (ix)Training of cook-cum-helper In all 39 sample schools cook cum helpers had not been received the training about procedure or cooking in hygienic condition. (x) In case meal is prepared & transport at centralized kitchen/NGO, whether helper engaged to serve the meal?		-					
community, 01 (0.65%) belongs to General. Table 4.1.Social composition of cooks, helpers (% of schools) SC ST VINT Muslim OBC Other Female 126 01 121 00 03 00 01 Male 17 00 17 00 00 00 00 00 % 0 0.5 96.50 00 2.10 00 0.70 Male 00 00 00 00 00 % 0 0 0 0 00 00 00 % 0 0 0 0 0 00 00 % 0 0 0 0 0 0 00 % 0 0 0 0 0 0 0 00 % 0 0 0 0 0 0 0 0 0 0 0 0 0 0 0 0 0 0 0	-				-		•
Table.4.1.Social composition of cooks, helpers (% of schools) Sec ST VJNT Muslim OBC Other Female 126 01 121 00 03 00 01 Male 17 00 17 00 00 00 00 00 Male 126 01 138 00 03 00 01 Male 126 01 138 00 03 00 01 Male 126 01 138 00 03 00 01 Male 0.65 96.50 00 2.10 00 0.70 Visition of cooks, helpers (% of schools) (viii) Training module to cook-helper MDM recipe booklet was not prepared and published by department; so it was not available school, cook- cum helpers was not aware about various recipes. Menu is already decidepartment. Sukadi was newly included in menu and cooks were preparing the item in most schools. But it was observed that in some schools it was not prepared because training wight to them. According to the menu, meal was available most of in the schools. (vi)Training of cook-cum-helper In all 39 sample schools cook cum helpers had not been received the training about procedure or cooking in hygienic condition. (x) In case meal is prepared & transport at centralized kitchen/NGO, whether helper engaged to serve the meal?		-			ee roj 20.01.ge te e		,
Gender No SC ST VJNT Muslim OBC Other Female 126 01 121 00 03 00 01 Male 17 00 17 00 00 00 00 Total 143 0.65 96.50 00 2.10 00 0.70 Male 120 0 1 0 133 00 0 0.70 120 0 1 0 0 3 0 1 0 100 0 5 96.50 00 2.10 00 0.70 (viii) Training module to cook-helper MDM recipe booklet was not prepared and published by department; so it was not available school, cook- cum helpers was not aware about various recipes. Menu is already decide department. Sukadi was newly included in menu and cooks were preparing the item in most schools. But it was observed that in some schools it was not prepared because training we given to them. According to the menu, meal was available most of in the schools. (ix)Training of cook-cum-helper In all 39 sample schools cook cum helpers had not been received the training about procedure or cooking in hygienic condition. (x) In case			, ,		of schools)		
SC ST VJNT Muslim OBC Other Male 17 00 17 00 00 00 Total 143 01 138 00 03 00 01 % 0.65 96.50 00 2.10 00 0.70 % 0.65 96.50 00 2.10 00 0.70 % 0.65 96.50 00 2.10 00 0.70 % 0.65 96.50 00 2.10 0 0.70 % 0.65 96.50 00 2.10 0 0.70 % 0.55 96.50 00 2.10 0 0.70 % 0.55 96.50 00 2.10 0 0.70 % 0.55 57 Muslim Other Male % 50 57 Muslim Other 0.10 % 0.1 55 57 Muslim Other % 17 0.3 0.1 1		-			-		
Female 126 01 121 00 03 00 01 Male 17 00 17 00 00 00 00 00 Total 1143 01 138 00 03 00 01 % 0.65 96.50 00 2.10 00 0.70 140 120 138 00 03 00 0.70 120 0.65 96.50 00 2.10 00 0.70 (viii) Training module to cook-helper MDM recipe booklet was not prepared and published by department; so it was not available school, cook- cum helpers was not aware about various recipes. Menu is already decidepartment. Sukadi was newly included in menu and cooks were preparing the item in most schools. But it was observed that in some schools it was not prepared because training weigiven to them. According to the menu, meal was available most of in the schools. (ix)Training of cook-cum-helper In all 39 sample schools cook cum helpers had not been received the training about procedure or cooking in hygienic condition. (x) In case meal is prepared & transport at centralized kitchen/NGO, whether helper engaged to serve the meal?	Gender	INO	SC S	T VJNT		Other	
Total 143 01 138 00 03 00 01 % 0.65 96.50 00 2.10 00 0.70 Image: Second Se		-			03 00	-	
% 0.65 96.50 00 2.10 00 0.70 140 131 131 131 140 120 100 80 120 100 0 100 0 3 0 1 100 60 40 17 0 3 0 1 60 60 100 </td <td></td> <td></td> <td></td> <td></td> <td></td> <td></td> <td></td>							
(viii) Training module to cook-helper Mode and the second seco		175					
(viii) Training module to cook-helper MDM recipe booklet was not prepared and published by department; so it was not available school, cook- cum helpers was not aware about various recipes. Menu is already decidepartment. Sukadi was newly included in menu and cooks were preparing the item in most schools. But it was observed that in some schools it was not prepared because training we given to them. According to the menu, meal was available most of in the schools. (ix)Training of cook-cum-helper In all 39 sample schools cook cum helpers had not been received the training about procedure or cooking in hygienic condition. (x) In case meal is prepared & transport at centralized kitchen/NGO, whether helper engaged to serve the meal?							
(viii) Training module to cook-helper MDM recipe booklet was not prepared and published by department; so it was not available school, cook- cum helpers was not aware about various recipes. Menu is already decidepartment. Sukadi was newly included in menu and cooks were preparing the item in most schools. But it was observed that in some schools it was not prepared because training we given to them. According to the menu, meal was available most of in the schools. (ix)Training of cook-cum-helper In all 39 sample schools cook cum helpers had not been received the training about procedure or cooking in hygienic condition. (x) In case meal is prepared & transport at centralized kitchen/NGO, whether helper engaged to serve the meal?		140		13	1		
(viii) Training module to cook-helper MDM recipe booklet was not prepared and published by department; so it was not available school, cook- cum helpers was not aware about various recipes. Menu is already decidepartment. Sukadi was newly included in menu and cooks were preparing the item in most schools. But it was observed that in some schools it was not prepared because training we given to them. According to the menu, meal was available most of in the schools. (ix)Training of cook-cum-helper In all 39 sample schools cook cum helpers had not been received the training about procedure or cooking in hygienic condition. (x) In case meal is prepared & transport at centralized kitchen/NGO, whether helper engaged to serve the meal?							
Wale Wale Wale							
(viii) Training module to cook-helper MDM recipe booklet was not prepared and published by department; so it was not available school, cook- cum helpers was not aware about various recipes. Menu is already decidepartment. Sukadi was newly included in menu and cooks were preparing the item in most schools. But it was observed that in some schools it was not prepared because training we given to them. According to the menu, meal was available most of in the schools. (ix)Training of cook-cum-helper In all 39 sample schools cook cum helpers had not been received the training about procedure or cooking in hygienic condition. (x) In case meal is prepared & transport at centralized kitchen/NGO, whether helper engaged to serve the meal?							Diala
40 17 0 3 0 1 20 0 1 0 3 0 1 0 SC ST Muslim Other 0 (viii) Training module to cook-helper MDM recipe booklet was not prepared and published by department; so it was not available school, cook- cum helpers was not aware about various recipes. Menu is already decide department. Sukadi was newly included in menu and cooks were preparing the item in most schools. But it was observed that in some schools it was not prepared because training we given to them. According to the menu, meal was available most of in the schools. (ix)Training of cook-cum-helper In all 39 sample schools cook cum helpers had not been received the training about a procedure or cooking in hygienic condition. (x) In case meal is prepared & transport at centralized kitchen/NGO, whether helper engaged to serve the meal?							
20 0 1 0 3 0 1 SC ST Muslim Other Other (viii) Training module to cook-helper Muslim Other Other MDM recipe booklet was not prepared and published by department; so it was not available school, cook- cum helpers was not aware about various recipes. Menu is already decidepartment. Sukadi was newly included in menu and cooks were preparing the item in most schools. But it was observed that in some schools it was not prepared because training we given to them. According to the menu, meal was available most of in the schools. (ix)Training of cook-cum-helper In all 39 sample schools cook cum helpers had not been received the training about of procedure or cooking in hygienic condition. (x) In case meal is prepared & transport at centralized kitchen/NGO, whether helper engaged to serve the meal?							
20 0 1 0 3 0 1 SC ST Muslim Other (viii) Training module to cook-helper MDM recipe booklet was not prepared and published by department; so it was not available school, cook- cum helpers was not aware about various recipes. Menu is already decide department. Sukadi was newly included in menu and cooks were preparing the item in most schools. But it was observed that in some schools it was not prepared because training we given to them. According to the menu, meal was available most of in the schools. (ix)Training of cook-cum-helper In all 39 sample schools cook cum helpers had not been received the training about procedure or cooking in hygienic condition. (x) In case meal is prepared & transport at centralized kitchen/NGO, whether helper engaged to serve the meal?				17			
SCSTMuslimOther(viii) Training module to cook-helperMDM recipe booklet was not prepared and published by department; so it was not available school, cook- cum helpers was not aware about various recipes. Menu is already deci department. Sukadi was newly included in menu and cooks were preparing the item in most schools. But it was observed that in some schools it was not prepared because training w given to them. According to the menu, meal was available most of in the schools.(ix)Training of cook-cum-helperIn all 39 sample schools cook cum helpers had not been received the training about o procedure or cooking in hygienic condition.(x) In case meal is prepared & transport at centralized kitchen/NGO, whether helper engaged to serve the meal?		20	0 1		0 3	0 1	
(viii) Training module to cook-helper MDM recipe booklet was not prepared and published by department; so it was not available school, cook- cum helpers was not aware about various recipes. Menu is already decidepartment. Sukadi was newly included in menu and cooks were preparing the item in most schools. But it was observed that in some schools it was not prepared because training we given to them. According to the menu, meal was available most of in the schools. (ix)Training of cook-cum-helper In all 39 sample schools cook cum helpers had not been received the training about procedure or cooking in hygienic condition. (x) In case meal is prepared & transport at centralized kitchen/NGO, whether helper engaged to serve the meal?		0 +	50	ST	Muslim	Othor	
MDM recipe booklet was not prepared and published by department; so it was not available school, cook- cum helpers was not aware about various recipes. Menu is already decidepartment. Sukadi was newly included in menu and cooks were preparing the item in most schools. But it was observed that in some schools it was not prepared because training v given to them. According to the menu, meal was available most of in the schools. (ix)Training of cook-cum-helper In all 39 sample schools cook cum helpers had not been received the training about procedure or cooking in hygienic condition. (x) In case meal is prepared & transport at centralized kitchen/NGO, whether helper engaged to serve the meal?			30	51	WIUSIIII	Other	
school, cook- cum helpers was not aware about various recipes. Menu is already decidepartment. Sukadi was newly included in menu and cooks were preparing the item in most schools. But it was observed that in some schools it was not prepared because training we given to them. According to the menu, meal was available most of in the schools. (ix)Training of cook-cum-helper In all 39 sample schools cook cum helpers had not been received the training about procedure or cooking in hygienic condition. (x) In case meal is prepared & transport at centralized kitchen/NGO, whether helper engaged to serve the meal?	(viii) Tra	ining mod	lule to coo	k-helper			
 department. Sukadi was newly included in menu and cooks were preparing the item in most schools. But it was observed that in some schools it was not prepared because training v given to them. According to the menu, meal was available most of in the schools. (ix)Training of cook-cum-helper In all 39 sample schools cook cum helpers had not been received the training about procedure or cooking in hygienic condition. (x) In case meal is prepared & transport at centralized kitchen/NGO, whether helper engaged to serve the meal? 	MDM recip	pe booklet	was not pr	epared and pu	blished by departm	ent; so it was	not available
schools. But it was observed that in some schools it was not prepared because training v given to them. According to the menu, meal was available most of in the schools. (ix)Training of cook-cum-helper In all 39 sample schools cook cum helpers had not been received the training about procedure or cooking in hygienic condition. (x) In case meal is prepared & transport at centralized kitchen/NGO, whether helper engaged to serve the meal?		ook- cum	helpers wa	is not aware	about various recip	oes. Menu is a	already decid
 given to them. According to the menu, meal was available most of in the schools. (ix)Training of cook-cum-helper In all 39 sample schools cook cum helpers had not been received the training about procedure or cooking in hygienic condition. (x) In case meal is prepared & transport at centralized kitchen/NGO, whether helper engaged to serve the meal? 	school, co	nt. Sukadi	was newly	included in me	enu and cooks were	preparing the	item in most
 (ix)Training of cook-cum-helper In all 39 sample schools cook cum helpers had not been received the training about procedure or cooking in hygienic condition. (x) In case meal is prepared & transport at centralized kitchen/NGO, whether helper engaged to serve the meal? 	-		observed t	hat in some s	chools it was not p	repared becau	se training w
 (ix)Training of cook-cum-helper In all 39 sample schools cook cum helpers had not been received the training about procedure or cooking in hygienic condition. (x) In case meal is prepared & transport at centralized kitchen/NGO, whether helper engaged to serve the meal? 	departme	But it was					
In all 39 sample schools cook cum helpers had not been received the training about procedure or cooking in hygienic condition. (x) In case meal is prepared & transport at centralized kitchen/NGO, whether helper engaged to serve the meal?	departmei schools. E		ding to the	menu, meal w	as available most of	in the schools.	
procedure or cooking in hygienic condition. (x) In case meal is prepared & transport at centralized kitchen/NGO, whether helper engaged to serve the meal?	departmen schools. E given to th	hem. Accor	-		as available most of	in the schools.	
(x) In case meal is prepared & transport at centralized kitchen/NGO, whether helper engaged to serve the meal?	departmen schools. E given to th (ix)Train	hem. Accor ing of coc	ok-cum-he	lper			ning about c
helper engaged to serve the meal?	departmen schools. E given to th (ix)Train In all 39	hem. Accor ing of coc sample se	ok-cum-he	lper			ning about c
	departmen schools. E given to th (ix)Train In all 39 procedure	hem. Accor i ing of coc sample se e or cookin <u>e</u>	ok-cum-he chools cook g in hygienio	Iper c cum helpers c condition.	had not been rec	eived the trai	_
Cook -cum helpers cook the meal and serve it in all 39 schools. Centralized kitchen/NGO v	departmen schools. E given to th (ix)Train In all 39 procedure (x) In ca	hem. Accor ing of coc sample se e or cooking ase meal	ok-cum-he chools cook g in hygienic is prepare	Iper c cum helpers c condition. ed & transpo	had not been rec	eived the trai	_
	departmen schools. E given to th (ix)Train In all 39 procedure (x) In ca helper er	hem. Accor ing of coc sample se or cooking ase meal ngaged to	ok-cum-he chools cook g in hygienic is prepare serve the	Iper c cum helpers c condition. ed & transpo meal?	had not been rec	eived the train kitchen/NGC	D, whether

	(xi) Health check-up of cook-helper
	It was observed that health check up of cook-cum helpers was done in 19 schools and it was not
	done in 20 schools up to the MI visit.
	Table.4.2. Health check-up cook-helper (% of schools)
	Response No. of schools %
	Yes 19 48.72 No 20 51.28
5.	REGULARITY IN SERVING MEAL:
	5.1 Daily serving hot cooked meal
	39 sample schools were visited on the basis of criteria Govt. of India. In all the 39 schools (100%),
	the meal was cooked in school so they were serving daily hot cooked meal to the students.
	5.2 Interruption in regularity of meal
	As per MDM record, in all 39 schools (100%) meal was served regularly and any interruption was not
	took place in any schools.
6.	QUALITY & QUANTITY OF MEAL :
6.1	
	I) Quality of meal:
	In 36 schools, (92.31%) quality of food was good, in 03 schools (7.69%) it was average i.e. (C.P.S
	Guajarati Medium Silvassa, C.P.S Hindi Medium, Silvassa, C.P.S Guajarati Medium, Khanvel) it was
	average.
	-
	Table.6.1. Quality of meal (% of schools)
	Response No. of schools %
	Good 36 91.31 Average 3 7.69
	Average 3 7.69 Poor 0 0
	MDM: Good quality food for all the children
	IIE/MDM/Monitoring/ULT of D & NH/ 2 nd Half Voarly 2014-15

	tity of meal:	
In all 36 sch	ools (92.31%), tł	ne quantity of meal per child was enough and in 03 (7.69%) schools
(C.P.S Guaja	rati Medium Silva	ssa, C.P.S Hindi Medium, Silvassa, C.P.S Guajarati Medium, Khanvel)
the quantity	of meal (Rice) wa	as not enough as per norm. (100gm for primary and 150 gm for upper
primary child	lren.) Because sor	me children are not taking meal so the school had not cooked meal as
per the numb	ber of attendance.	
Table.6.2. Qua	antity of meal (% of	schools)
Response	No. of schools	%
Enough	36	91.31
Less	3	7.69
	tained by the	
		Enough quantity food provided to all the children
ii-b) Quar		Enough quantity food provided to all the children sed for per child:
,	ntity of pluses us	sed for per child:
In 37 schools	ntity of pluses us s (94.88%) It is o	sed for per child:
In 37 schools enough and	ntity of pluses us s (94.88%) It is o in 2 (5.12%) sc	sed for per child:
In 37 schools enough and Khanvel) It w Table.6.3. Qua	s (94.88%) It is o in 2 (5.12%) sc vas less i.e. not as	sed for per child: bserved by MI that the quantity of pluses used for per child was used hools i.e. C.P.S Guajarati Medium Silvassa, C.P.S Guajarati Medium, s per norm laid by the Govt. d (% of schools)
In 37 schools enough and Khanvel) It w Table.6.3. Qua Response	s (94.88%) It is o in 2 (5.12%) sc vas less i.e. not as antity of pulses used No. of schools	sed for per child: bserved by MI that the quantity of pluses used for per child was used hools i.e. C.P.S Guajarati Medium Silvassa, C.P.S Guajarati Medium, s per norm laid by the Govt. d (% of schools) %
In 37 schools enough and Khanvel) It w Table.6.3. Qua	s (94.88%) It is o in 2 (5.12%) sc vas less i.e. not as	sed for per child: bserved by MI that the quantity of pluses used for per child was used hools i.e. C.P.S Guajarati Medium Silvassa, C.P.S Guajarati Medium, s per norm laid by the Govt. d (% of schools)
In 37 schools enough and Khanvel) It w Table.6.3. Qua Response Enough Less	s (94.88%) It is o in 2 (5.12%) sc vas less i.e. not as antity of pulses used No. of schools 37 2	sed for per child: bserved by MI that the quantity of pluses used for per child was used hools i.e. C.P.S Guajarati Medium Silvassa, C.P.S Guajarati Medium, per norm laid by the Govt. d (% of schools) % 94.88
In 37 schools enough and Khanvel) It w Table.6.3. Qua Response Enough Less iv) Quanti	s (94.88%) It is o in 2 (5.12%) sc vas less i.e. not as antity of pulses used No. of schools 37 2 ity of vegetables	sed for per child: bbserved by MI that the quantity of pluses used for per child was used hools i.e. C.P.S Guajarati Medium Silvassa, C.P.S Guajarati Medium, s per norm laid by the Govt. d (% of schools) % 94.88 5.12
In 37 schools enough and Khanvel) It w Table.6.3. Qua Response Enough Less iv) Quanti In 38 schools	tity of pluses useds (94.88%) It is ofin 2 (5.12%) scivas less i.e. not asantity of pulses usedNo. of schools372ity of vegetabless (97.44%)It is ob	sed for per child: bbserved by MI that the quantity of pluses used for per child was used hools i.e. C.P.S Guajarati Medium Silvassa, C.P.S Guajarati Medium, s per norm laid by the Govt. d (% of schools) % 94.88 5.12 s used for per child: bserved by MI that the quantity of vegetables were used as per norms.
In 37 schools enough and Khanvel) It w Table.6.3. Qua Response Enough Less iv) Quanti In 38 schools Vegetables lii	atity of pluses used s (94.88%) It is of in 2 (5.12%) sci vas less i.e. not as antity of pulses used No. of schools 37 2 ity of vegetables s (97.44%)It is ob ke cabbage, Potation	sed for per child: beserved by MI that the quantity of pluses used for per child was used hools i.e. C.P.S Guajarati Medium Silvassa, C.P.S Guajarati Medium, s per norm laid by the Govt. d (% of schools) % 94.88 5.12 s used for per child:
In 37 schools enough and Khanvel) It w Table.6.3. Qua Response Enough Less iv) Quanti In 38 schools Vegetables lif school i.e. P.	atity of pluses used s (94.88%) It is of in 2 (5.12%) sci vas less i.e. not as antity of pulses used No. of schools 37 2 ity of vegetables s (97.44%)It is ob ke cabbage, Potation S. Dhodhfaliya vegetables	sed for per child: observed by MI that the quantity of pluses used for per child was used hools i.e. C.P.S Guajarati Medium Silvassa, C.P.S Guajarati Medium, s per norm laid by the Govt. d (% of schools) % 94.88 5.12 s used for per child: oserved by MI that the quantity of vegetables were used as per norms. to, and tomato were using while prepares the meal. But in 1 (2.56%)

Table.6.4. Quantity of vegetables (% of schools) Response No. of schools % Enough 38 97.44 Less 1 2.56 (v) Using of double fortified salt It was found that double filtered iodized salt is used in all 39 schools (100%).
Less 1 2.56 (v) Using of double fortified salt
(v) Using of double fortified salt
It was found that double filtered indized salt is used in all 20 schools (100%)
TH WAS TOTHET HAT OUTLIE THEFEL TOUZED SAILTS USED IT AT 39 SCHOOLS (TOU%).
Table.6.5. used double fortified salt (% of schools)
Response No. of schools % Yes 39 100
No 00 00
(vi) a) Acceptance of meal amongst the children
It was observed that (100%) all children in 39 schools were having the meal and most of them
happy with meal. It was also observed in 3 schools (7.69%) that some students were bringing
lunch box from their home, instead of taking meal from school.
Table.6.6. Acceptance of meal (% of schools)
Response No. of schools %
Yes 39 100
No 0 00
(vi) b) Reasons of children not happy with food
There is variety in menu sukadi, eggs and fruit salad is included in meal so the quality and taste
meal was quite good so the students were happy with it.
MDM: Nutritious (Eggs) food is served for health of children
(vi) c) Suggestions from children to improve the quality of meal.
Some children suggested to the school to provide supplementary food as banana or the fruits that instead of eggs.

vii) Method/slandered gadgets/equ	lipment for mo	easurir	g the quantity of food			
For measuring the quantity of food. In 5	schools (12.82%	%) were	using electronic weight machine and			
2 schools (5.13) spring weight machine. 32 schools (82.05%) were using unauthorized thing like						
tin/plastic pot or something like that for r	measuring the q	uantity	of food.			
Table.6.7. Method used to measure quantity	of food (% of sch	nools)				
Method used to measure quantity of food	No. of schools	%				
		/0				
Electronic weight machine	5	12.82				



32

82.05

MDM: Electronic weigh machine to weigh the food grains



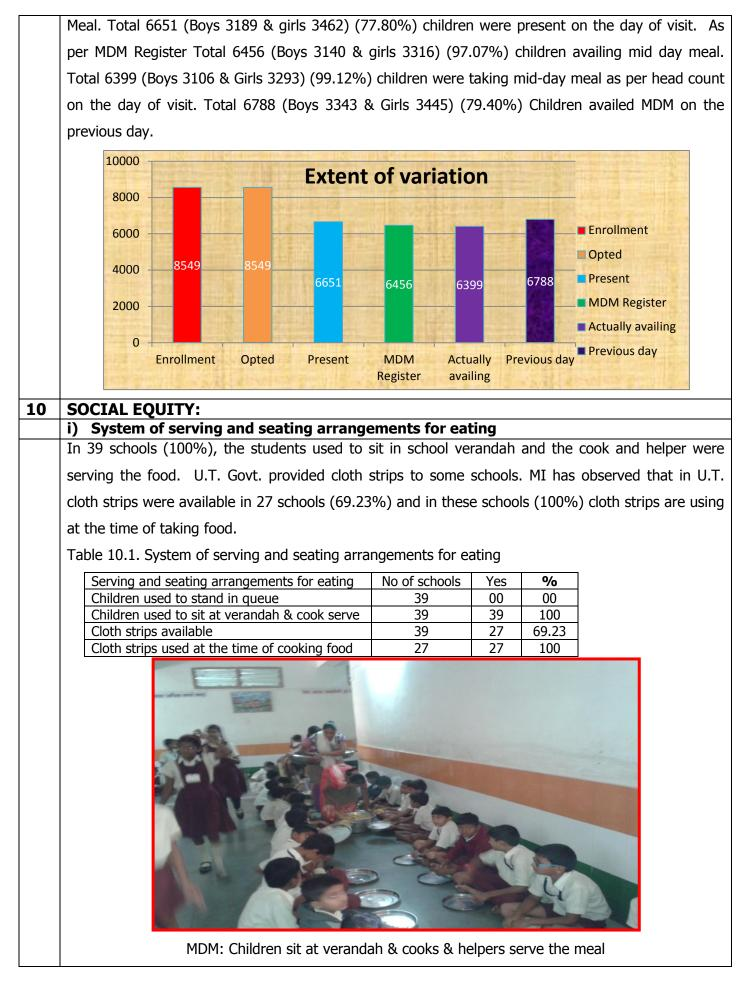
MDM: Balancing weigh machine to weigh the food grains

Tin/Plastic pot

7.	VARIETY OF MENU:											
	I) Who decides the n	nenu										
	Menu has been decided	l by district co	mmittee co	nstituted under chairmanship of the Chief Executiv								
	Officer of District Panch	ayat. The sele	cted menu	s distributed to school all over the district.								
	ii) Display of men	u										
	In all 39 schools, (100%) weekly menu has been displayed at a place noticeable to the community Out of 39 schools, in 14 schools (35.90%) a weekly menu was displayed inside the Kitchen shed,											
	schools (25.64%) displayed in front of the school building and in 15 schools (38.46%), it was											
	displayed inside the HM	displayed inside the HM office.										
	Table.7.1. Display of men	u at a noticeable	e place									
	Response	No. of schools	%									
	In side kitchen	14	35.90									
	In front of school	15	38.46									
	In side H.M. office	10	25.64									
	02 मंगळवार 03 बुधवार 04 गुरुवार	गबाचा शीस(मुळ आणि डाळ आणि भाव बिरवे सलाड (कांदा, टमा सुरवडी (गबावेपीठ आणि अंडी / फले बेनीटेबल दलीया (टमाटे मानर, बटाटे) हिरसड डोलेले उकळलेले व स्रिवडी भाजी सोयाबीन सालाड	ा गुळ) १, पुलकोबी, उटाणे									
	05 शुक्रवार ०६ शतिवार	अंडी/फळे लाप्सी भात आणि तूरडाळ भाजी सलाड स्ट्रवडी बेजीटेबल पूलाव	6									
	06 शनिवार MDM: W	हेंजीटेबल पूलाव सोयाबीन सलाइ	displayed a	t noticeable place and verity of food								

					·c ··			1					
	_	the menu the meal v				-							
	The uniformity was not observed in 6 schools (Patelad Randha & Naroli) because they are no												
	preparing meal according to new menu.												
	Table.7.2.	Uniformity of menu (% c	of schools)										
	Response	e No. of schools	%										
	Yes	33	84.62										
	No	06	15.38										
	(iv) Loo	cally available ingred	lients us	ed in menu									
	In 36 sch	ools variety of food w	as prepa	red as per given in th	e preso	ribed n	ew m	enu suc	h as rice				
		, Sukadi,, Green Salad			•								
	· ·	tables, ingredients puls			5				•				
	-	nd cabbage and in 1 s	-	-	-	-			• •				
	day of MI	-			adherey	or rege		1145 45					
			tional ar	d calorific value ne	r child								
	(v) Provided required nutritional and calorific value per childIn all 39 schools (100%), nutritional and calorific value was provided to the children.												
				·			llaren						
8.	DISPLA	Y OF INFORMATIO	N (Righ	t to Education Act	t, 2009	9)							
	I) Displ	ay of Information ur	nder Rigl	nt to Education Act,	2009 a	at the s	schoo	ol level	at				
	noticeat	le place											
	It is obse	rved that the quantity	and the o	date of food grains red	ceived v	was disp	olayec	l in 5 sc	hools and				
	was not	displayed in 34 schoo	ls. Balanc	ed quantity of food g	grains u	utilized	during	g the m	onth wa				
	displayed	in 3 schools and not	displaye	d in 36 schools. The	e details	s of the	e puro	chasing,	receiving				
	utilizing c	f ingredients were not	displayed	l in any school. No. of	childre	n who g	got MI	DM was	displayed				
	in 7 scho	ools and not displayed	l in 32 s	chools. Cooking cost	receive	ed used	and	balance	e was no				
	displayed	in any school. Weekly	y menu w	as displayed in all th	e 39 so	chools I	t was	display	ed as pe				
	Right to e	education act in only 24	l schools	i.e. in front of the scho	ol build	ding.			-				
	Right to education act in only 24 schools i.e. in front of the school building. Display of information as per RTE												
	Display of	f information as per RT	L										
	Display of Sr. No	-	nformation		Yes	%	No	%					
		-	nformation		Yes 5	% 12.82	No 34	% 87.18					
	Sr. No	Ir	nformation d grains re	ceived				_					
	Sr. No	Ir Quantity and date of foo	nformation d grains re I grains uti	ceived lized during the month	5	12.82	34	87.18					
	Sr. No 1 2	Ir Quantity and date of food Balance quantity of food	nformation d grains re l grains uti ased, utiliz	ceived lized during the month	5 3	12.82 7.69	34 36	87.18 92.31					
	Sr. No 1 2 3	Ir Quantity and date of food Balance quantity of food Other ingredients purcha	nformation d grains re I grains uti ased, utiliz DM	ceived lized during the month ed	5 3 0	12.82 7.69 0	34 36 39	87.18 92.31 100					

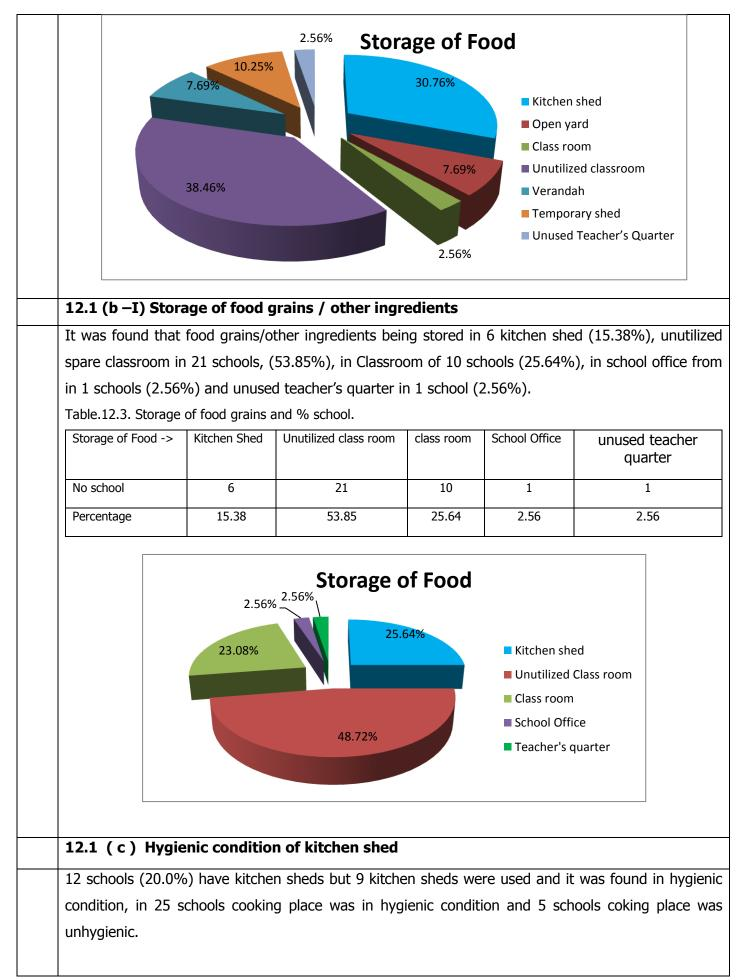
It was fou	nd that i	in only 35 s		9.74%) MI	DM logo wa	as displa	ayed at	a notice	eable place
of the sch	col and r	not displaye	ed in 4 sch	hools.					
Display of N	-								
Response	No. of	schools	%						
Yes		35	89.74						
No		04	10.26						
		er etter					- at		×
		MI on (As per			logo at noi is-à-vis ac		-	/status	s on the d
					_		-	/status Girls	s on the d
Extent of	variati	on (As pei	r school I		_		osition	-	
Extent of	Sr. No	on (As per Details Enrolment	r school I		is-à-vis ac		Boys	Girls	Total
Extent of	Sr. No	on (As per Details Enrolment No of child	r school i	records vi	-Meal		Boys 4243	Girls 4306	Total 8549
Extent of	Sr. No 1. 2.	on (As per Details Enrolment No of child No. of child	r school i ren opted dren prese	for Mid-day	-Meal	tual p	Boys 4243 4243	Girls 4306 4306	Total 8549 8549
Extent of	Sr. No 1. 2. 3.	on (As per Details Enrolment No of child No. of child No. of child	r school i ren opted dren prese dren availir dren actua	for Mid-day nt on the da	-Meal	gister	Boys 4243 4243 3189	Girls 4306 4306 3462	Total 8549 8549 6651



	ii) Discrimination in gender or caste or community while cooking or serving or seating arrangements										
	Any kind of discrimination in gender, caste and community was not observed in any school. All										
	children take food and sit in separate row of, boys and girls in verandah or on the ground. They sit										
	together and there was not any kind of discrimination was observed by MI.										
	Table.10.2. Social Equity: Discrimination observed										
	Discrimination No of schools Yes % No %										
	$\begin{array}{c c c c c c c c c c c c c c c c c c c $										
	Serving the meal 39 00 00 39 100										
	Sitting arrangement 39 00 00 39 100										
	iii) Any kind of social discrimination										
	Not any kind of social discrimination was found in all visited school.										
11	CONVERGENCE WITH OTHER SCHEMES :										
	11.1 Sara Sheikhs Abhiyan (SSA)										
	All the children were attending the school because they / their parents wanted them to learn. SSA										
	had provided various funds under various activities to support the quality of education. The activities										
	like construction of building /additional classroom/ toilet learning material etc. Some learning										
	facilities for out of schoolchildren, for girls education, inclusive education etc are provided.										
	11.2 School Health Program me										
	I) Maintenance of Health Card each child										
	It was noticed that in 35 schools (89.74%) had maintained a Health Card for each child. Health card										
	was not available in 4 schools (10.26%).										
	Table.11.1. Availability of Health card										
	Response No. of schools %										
	Yes 35 89.74										
	No 04 10.26										
	ii) Frequency of Health check-up										
	The annual health check up was done in all 39 schools in current year up to MI visit.										
	iii) Providing of micronutrients (iron, folic acid, vitamin-A dosages) and de-worming medicine periodically										
	Weekly Iron, vitamin A and IFA tablets provided in all 39 schools.										
	FERROUS SULPHATE AND										
	FERROUS SULPHATE AND										
	FOLIC ACID TABLETS										
	10 x 15 = 150 Tablets										
	GOVERNMENT SUPPLY NOT FOR SALE										
	Salar and										
	Converting of the set										
	Con and a set of the s										

	iv) Admir	nisters of medi	icine and frequency						
	NRHM is d	istributed the n	nedicine through PHC in all schools. The iron tablets were given to the						
	children by	teachers, record	d was maintained of it by the school.						
	v) Height	: & Weight rec	ord of the children in school health card						
	Height and weight of each child was checked at the time of health check-up programme.								
	vi) Instances medical emergency/ referral during the period of monitoring								
	No any Me	dical emergency	or referral service instance was observed during the period of monitoring						
	vii) Availability of first aid medical kit in the school								
	First aid me	edical kit was av	vailable in all 39 schools (100%).						
			k-up included in the screening						
	-	-	s done at the time of health checkup in all schools.						
			acles to children suffering from refractive error						
	_		to the needy children who are refractive error from all schools.						
	-		and sanitation programme						
	_	_	drinking water facility of Jal swaraj yojana or tap water/hand pump was						
		. ,	d sanitation department.						
	•	LAD/ MLA Sch	-						
		-	under MPLA/MLA scheme they provided water R.O. plant for purification o						
	water to so								
			ment/ Scheme						
	-	-	by District panchayat, which were run under Rural/Urban developmen						
	departmen	t. These depar	tments were providing land, school building, providing other physica						
	facilities.								
12	INFRAST	RUCTURE:							
12.1	12.1 (a)	Puce kitchen	shed-cum-store:						
	I) Const	ructed kitcher	n shed their use and adequacy						
	It was obs	erved that kitch	en shed was available in 12 schools (30.77%) and kitchen shed was no						
			2.23%). Out of 12-kitchen shed only 9 kitchens shed were adequate and						
		•	ools kitchen shed was small in size.						
	Table.12.1. Availability of puce kitchen shed and % schools								
	Response	No. of schools	%						
	1 1 · · · · · · · · · · · · · · · · · ·		30.77						
	Yes	12							

. ,					structed by school authority		
Table 12.2 Scheme under which Kitchen sheds constructed							
Scheme	No. of schools	%					
SSA	06	50					
MDM	05	44.67					
Other Dist panshavat	01	8.33 00					
Dist panchayat iii) Kitchen s	00 hed constructe		n use (Re	asons fo	or not using)		
_			-				
			not in use	because	kitchen sheds were congested		
iv) Kitchen sh	ed under const	ruction					
None							
v) Kitchen she	ed sanctioned,	but constr	uction no	t started			
None							
vi) Kitchen sh	ed not sanctio	ned					
In 27 schools (69	9.23%) Kitchen s	shed were n	ot sanction	ned.			
12.1 (b) In cas	e the puce kite	chen shed i	is not ava	ilable, w	where is the food being coo		
In 12 schools, s	eparate kitchen	shed was a	available. (Out of it,	9 schools were using kitcher		
Food was cooke	ed in the Open	Yard in 3 s	schools (7.	.69%) in	Unutilized Classroom in 18		
(38.46%), in 3 s	chools in Verand	a, in tempo	rary shed i	n 4 schoo	ols and in unused teacher's qu		
1 school (2.56%)		· ·					
	-						
Table 12.3 Food Food cooking place			No. of	%			
51			schools				
Kitchen shed			9	30.76	-		
Open yard			3	7.69	-		
Classroom			1	2.56	-		
Unutilized classroo	m		18	38.46	-		
Verandah			3	7.69	-		
			4	10.25	-		
Temporary shed			1	-			

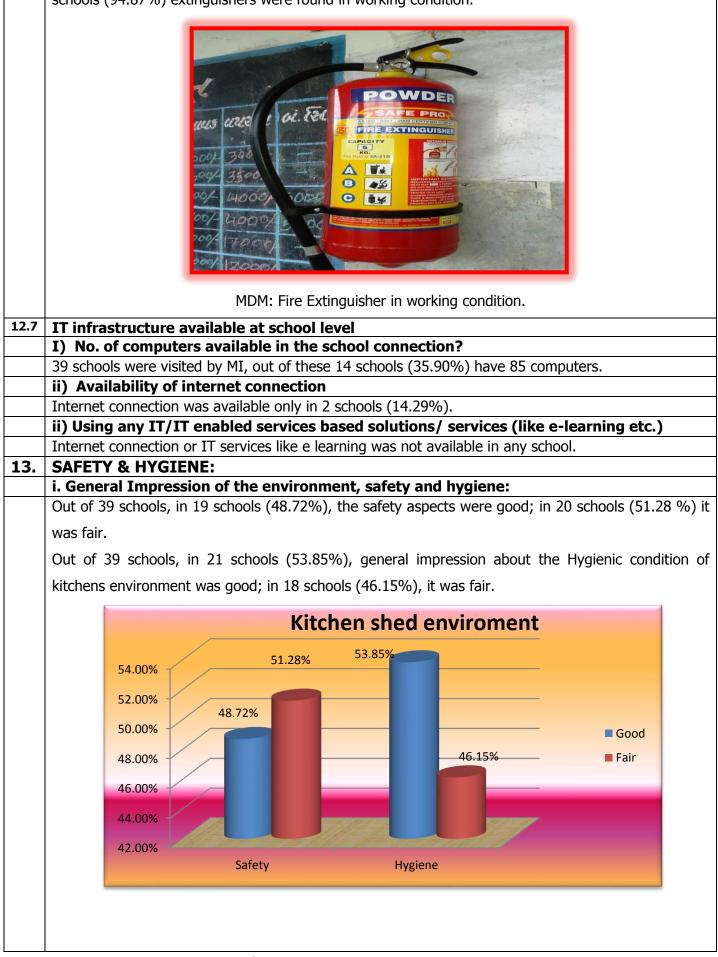


	12.1 (d) Kind of fuel used									
	It is the best thing that in 39 schools (100 %) L.P.G. was used as fuel to prepare the Mid-day Meal.									
	Table.12.4. Ki	Table.12.4. Kind of fuel used and % school								
	Fuel type	No. of schools	%	7						
	LPG	39	100	-						
	Fire wood	00	00	-						
	12.1 (e) Ir	nterruption due	to no	n availability o	f firewo	od/ LPG				
	Interruption	due to non-availa	bility o	f firewood/ LPG	was not f	ound in any school.				
12.2	Kitchen Dev	vices								
	i) Availabili	ty and adequad	cy of u	tensils are ava	ilable fo	r cooking food				
	In 37 school	ls (94.87%), hav	e an a	dequate numbe	r of uten	sils and 02 schools (5.13%) have not				
	adequate nu	mber of utensil	s (U.P.	.S Kaucha & U.	P.S Sinde	oni). U.T of DNH has now provided				
	additional m	enu i.e Sukadi a	nd lap	si. For it appoir	ted contr	actor is providing essential additional				
	utensils to sa	ame schools. It is	observ	ved by MI that t	ne contra	ctor is providing utensils to school one				
	by one.									
	ii) Source o	ii) Source of funding for cooking Utensils								
	Adequate utensils were available in 37 schools. 12 schools utensils were provided under MDM									
	•	scheme. In 5 schools, utensils were provided under SSA scheme. District had provided utensils for 22								
		district fund.			Sr Schen					
			oncile							
	Source	Table.12.5. Source of Parches utensils Source			%					
	MDM			12	30.77	-				
	SSA			5	12.82	-				
	District panch	hayat		22	56.41					
	iii) Availability of Eating plates in the school									
	U.T. Govt. of	f Dadra and Nag	ar Hav	eli had provided	adequate	e number of eating plates under MDM				
	scheme throu	ughout the distric	ts. MI	observed that ea	ating plate	es were available for all the children in				
	37 schools a	nd not as per nu	mber o	of children in 2 s	chools. U	.T. had provided glasses in all schools				
	for drinking v	water but in some	e schoo	ls, the glasses w	ere not u	sed at the time of taking meal.				
	Table.12.6. Av	ailability of plates	and % s	school						
	Plates N	No. of schools	%							
	For all	37	94.87							
	For some	2	5.13							
	None	0	0							
	iv) Source (of funding for e	ating	Plates						
	-	-			fue NAT					
		ad provided of ea toring/U.T of D & NH/ 2			S Trom ML	DM scheme.				

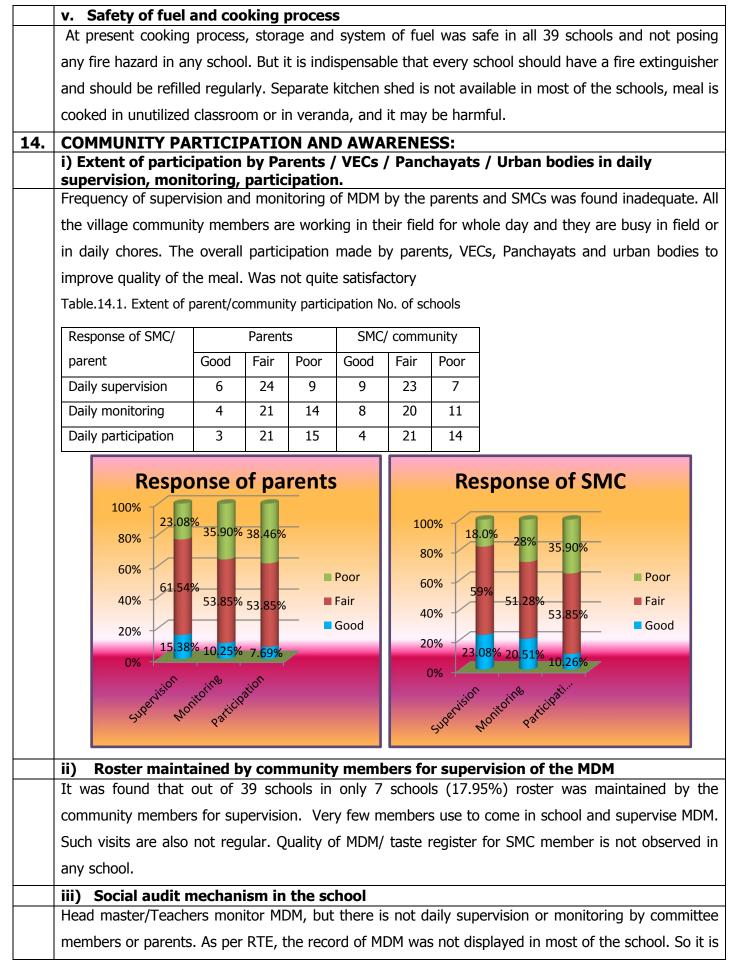
IIE/MDM/Monitoring/U.T of D & NH/ 2nd Half Yearly 2014-15

12.3	Availability of storage bins									
	12.3 (i) Availability of storage bins for store food grains									
	Store bins were available in 39 schools. Adequate numbers of storage bins were available in 36 schools and 3 schools (P.S Parispada, P.S Patelpada & U.P.S Sindoni) have inadequate number of storage bins. 12.3 (ii) Source of procurement for storage bins									
		-		-		rheme				
12.4	District Panchayat had provided storage bins to the school under MDM scheme.									
	I) Separate Out of 40 sar and common t	Toilets in the schools I) Separate toilets for boys and girls Out of 40 sample schools, separate toilet for boys and girls was available in 36 schools (92.31%) and common toilet in 2 schools.								
	ii) Usability In all 38 schoo		in use and v	vere cleaned	and maintained	properly. The post of regular				
		In all 38 schools toilets were in use and were cleaned and maintained properly. The post of regular sweeper was sanctioned on daily basis and are appointed in all the school in Dadra and Nagar								
12.5										
1210	Availability of portable water I) Availability of portable water for cooking and drinking									
	In 37 schools have their own source of portable water for cooking and drinking, but in 2 schools, water was stored in vessel. In some schools there was R.O plant for purified drinking water.									
	ii) Source of portable water									
	Water was stored in most of the schools. Regular waterman is appointed in each school. Table.12.7. Source of drinking water and % school									
	Type of source	Hand pump	Tap water	Tube pump	Stored in vessel					
	School %	7 17.95	19 48.72	11 28.21	2 5.12	_				
	48.72%									
	50.00% 17.95% 20.00% 17.95% 10.00% 5.12%									
	0.00	0.00% Drinking water facility								
12.6	I) Availabilit	of fire extingu y of fire fight ed that in 39 sc	ing system,	6) fire fightii	ng system was av	ailable and out of them in 37				
	I IIE/MDM/Monitor	ring/U.T of D & NH/	2 nd Half Vearly 201	4-15		33				

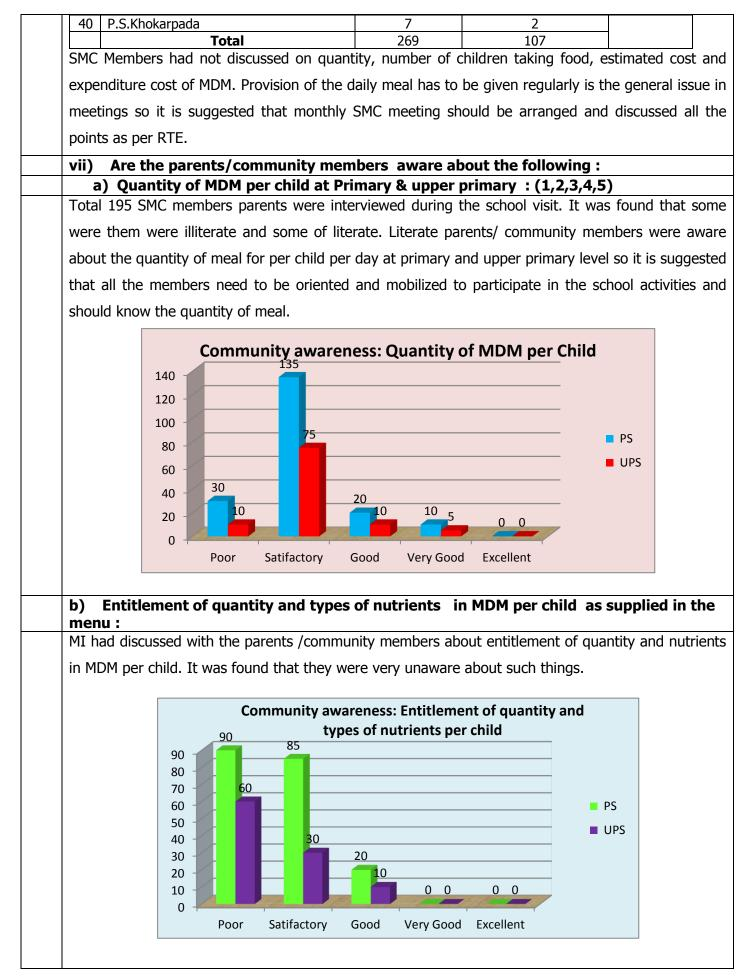
schools (94.87%) extinguishers were found in working condition.



IL WAS ODSERVE	ed that in 36 (92.31 %) schools, students were encouraged to wash their hands be						
	ing food. In 3 schools (7.69 %) children were not encouraged to wash their ha						
before taking meal (C.P.S Gujrathi Medium Silvassa, C.P.S Hindi Medium Silvassa & C.P.S Gujrath							
Khanvel).							
	Idren encourage to wash hands and % school						
Response	No. of schools %						
Yes No	<u> </u>						
iii. Manners	MDM: children are encouraged to wash their hands to take meals by children						
	to take meals by children						
It was observe	to take meals by children ed that in 36 schools (92.31 %) the children were taking meals in a disciplined man						
It was observe In most of th	to take meals by children ed that in 36 schools (92.31 %) the children were taking meals in a disciplined man e schools, children sit in row and cook/helper serves. but in 3 schools children						
It was observe In most of th schools were r	to take meals by children ed that in 36 schools (92.31 %) the children were taking meals in a disciplined man e schools, children sit in row and cook/helper serves. but in 3 schools children not taking food in a disciplined manner						
It was observe In most of th schools were r	to take meals by children ed that in 36 schools (92.31 %) the children were taking meals in a disciplined man e schools, children sit in row and cook/helper serves. but in 3 schools children						
It was observe In most of th schools were r Table.13.2. Disc Response	to take meals by children ed that in 36 schools (92.31 %) the children were taking meals in a disciplined man e schools, children sit in row and cook/helper serves. but in 3 schools children not taking food in a disciplined manner cipline manner to take meal and % school						
It was observe In most of th schools were r Table.13.2. Disc Response Yes	to take meals by children ed that in 36 schools (92.31 %) the children were taking meals in a disciplined man e schools, children sit in row and cook/helper serves. but in 3 schools children not taking food in a disciplined manner cipline manner to take meal and % school No. of schools % 36 92.31						
It was observe In most of th schools were r Table.13.2. Disc Response Yes No	to take meals by children ed that in 36 schools (92.31 %) the children were taking meals in a disciplined man ee schools, children sit in row and cook/helper serves. but in 3 schools children not taking food in a disciplined manner cipline manner to take meal and % school No. of schools % 36 92.31 3 7.69						
It was observe In most of th schools were r Table.13.2. Disc Response Yes No iv. Conserva	to take meals by children ed that in 36 schools (92.31 %) the children were taking meals in a disciplined man e schools, children sit in row and cook/helper serves. but in 3 schools children not taking food in a disciplined manner cipline manner to take meal and % school No. of schools % 36 92.31 3 7.69						
It was observe In most of th schools were r Table.13.2. Disc Response Yes No iv. Conserva It was observe	to take meals by children ed that in 36 schools (92.31 %) the children were taking meals in a disciplined man ee schools, children sit in row and cook/helper serves. but in 3 schools children not taking food in a disciplined manner cipline manner to take meal and % school No. of schools % 36 92.31 3 7.69 ation of water ved that in all schools the children were encouraged to use water carefully were						
It was observe In most of th schools were r Table.13.2. Disc Response Yes No iv. Conserva It was observe	to take meals by children ed that in 36 schools (92.31 %) the children were taking meals in a disciplined man e schools, children sit in row and cook/helper serves. but in 3 schools children not taking food in a disciplined manner cipline manner to take meal and % school No. of schools % 36 92.31 3 7.69						
It was observe In most of th schools were r Table.13.2. Disc Response Yes No iv. Conserva It was observe	to take meals by children ed that in 36 schools (92.31 %) the children were taking meals in a disciplined man e schools, children sit in row and cook/helper serves. but in 3 schools children not taking food in a disciplined manner cipline manner to take meal and % school No. of schools % 36 92.31 3 7.69 ation of water ved that in all schools the children were encouraged to use water carefully were and dishes. But slogans/suggestions regarding conservation of water were						
It was observed In most of the schools were r Table.13.2. Disc Response Yes No iv. Conserva It was observed washing hand observed in ar Table.13.3. Do	to take meals by children ed that in 36 schools (92.31 %) the children were taking meals in a disciplined man e schools, children sit in row and cook/helper serves. but in 3 schools children not taking food in a disciplined manner cipline manner to take meal and % school No. of schools % 36 92.31 3 7.69 ation of water wed that in all schools the children were encouraged to use water carefully were and dishes. But slogans/suggestions regarding conservation of water were my school. children conserve water while washing hands & dishes						
It was observed In most of the schools were read Table.13.2. Discon Response Yes No iv. Conserva It was observed washing hand observed in aread	to take meals by children ed that in 36 schools (92.31 %) the children were taking meals in a disciplined man ee schools, children sit in row and cook/helper serves. but in 3 schools children not taking food in a disciplined manner cipline manner to take meal and % school No. of schools % 36 92.31 3 7.69 ation of water wed that in all schools the children were encouraged to use water carefully were and dishes. But slogans/suggestions regarding conservation of water were my school.						



concl	uded that there is no social audit mech	anism in school	regarding MDM.							
	Held off SMC meeting in this year	<u> </u>								
Ihere	e were 269 meetings held in 39 scho	ols. 3 meetings	were held in 1 school,	4 meetings						
held in 3 schools, 5 meetings were held in 3 schools, 6 meetings were held in 6 schools, 7 m										
were held in 13 schools, 8 meetings were held in 7 schools, 9 meetings were held in 5 school 11 meetings were held in 1 school up to MI visit.										
										 v) MDM discussed in meeting 269 meetings were held in 39 schools and out of it, in 107 meetings (39.78%) the issue of M
was o	discussed 39 schools									
Table	.14.2. Held off meeting and discussed on N	1DM in number of	schools							
Sr.	Name of the school	No. of		Remarks						
No		meetings of		Remarks						
		SMC held in	5							
		this year	discussed							
1	C.P.S. (Gujrathi Medium) Silvassa	4	3	Meeting						
	C.P.S (Hindi Medium) Silvassa	4	2	held and						
	C.P.S (Marathi Medium) Silvassa	4	1	also						
	P.S. Kakadiya Falia Amli	7	5	discussed						
	P.S Patelfaliya	7	2	issue						
	C.P.S Sili	7	3	related to						
7	C.P.S. Athola	7	1	MDM						
8	P.S Dhodhfalia	11	2							
9	P.S. Parsipada	6	3							
10	P.S. Holifalia	8	7							
11	U.P.S. Dolara	7	1							
12	C.P.S. Amboli	6	2							
	P.S Karajgaon Khadipada	7	1							
		3	2							
	P.S. Velugam Patelpada	9	5							
		7	3							
	U.P.S Akalbara	9	2							
	P.S Borsapada	7	2							
19	U.P.S Tighra	6	2							
20	U.P.S Demani U.P.S Karad	5 8	2 3							
21 22	P.S. Khadipada	8	3	•						
22	C.P.S Kharadpada	5	2							
23	U.P.S Bordanpada	6	2							
	P.S Pareshpada	8	4	•						
26	C.P.S Dapada	7	1							
27	P.S (Marathi) Khoripada	9	2	1						
	P.S Patelpada	8	3	1						
29	C.P.S (Gujrati Meduim), Khanvel	8	3	1						
	U.P.S Chikhaldapada	7	1	1						
31	P.S. Khutali Khathiyapada	8	4	1						
32	K.G. B.V Khanvel	NA	NA	1						
33	U.P.S Kaucha	8	3]						
34	P.S. Gavanpada	9	9]						
35	P.S Uplamedha	9	4]						
	P.S. Ranpada	5	3							
37	U.P.S Sindoni	6	1							
38	P.S. Loharmal	7	5							
39	P.S Murdolpada	6	1							



INS	PECT	ION & SUP	ERVISION								
i) Availability of inspection register at school level											
Insp	Inspection register/ visit book was available in all the 39 (100%) schools.										
 ii) Receiving of funds under Management, Monitoring & Evaluation Funds under management, monitoring and evaluation had not delivered to schools DNH govt. I appointed AEO posts in 2014-15 to monitor the School. They visited the school and monitored quality of meal as well as quality of education. iii) Inspections done by state / District / Block / CRC level officers /officials 											
										IH govt. I	
										In all schools the Mid-day Meal programme was inspected regularly either by the teachers o	
		rs. In 39 sch	,			•	5				
		Educational						•			•
	ected it			Jeeleu	10.	111 11 50	10013	(27.5	<i>/0),</i> the L		
-		 1DM: Inspectio	n and cunoni	cion							
	5r. No		n and supervi	SION	Yes	%	No	%			
	1	State level of	ficers/officials		00	00	39	100			
	2	District level	officers/officia	als	8	20.51	31	79.49	1		
	3 Block level officers/officials		S	27	69.23	12	30.77	,			
	4				39	100	00	00			
schools, bimonthly in 17 schools, quarterly in 07 school, Half yearly in 1 school. Frequencies by AEO was fortnightly in 2 schools, monthly in 6 schools, bimonthly quarterly in 5 schools, half-yearly in 4 schools and yearly in 4 schools. District level of Monthly in 1 school, Bimonthly in 1 school, Quarterly in 2 schools, half yearly in 2 schools, half yearly in 2 schools.								onthly in level off	n 6 scho ficials visi		
year	ly in 2	schools.									
		1DM: Frequence						torly	Half yearly	Veerba	
Sr. No		spection / sit done by	Fortnightly	Montł	пу	Bimonthly	Quar	teny		Yearly	
1		e level ers/officials	0	0		0	C)	0	0	
2	Distr	ict level cers /officials	0	1		1	2	2	2	2	
3	Block	level	2	6		6	5	5	4	4	
4	officers/officials 4 Cluster level 7 7 officers/officials 7 7					17	7	7	1	0	
iii)	Rem	The most common remark was "according to the menu, food was prepared and served"."Vege									
iii) The	most c	ommon rema		-		-		•	•		-
iii) The were	most o used		meal found	good"	"kee	ep the kit	chen	clean,	record sh	nould be	maintair

16	IMPACT						
	I) Improvement due to MDM on enrolment, attendance retention of children in school.						
	It was reported in 39 schools (100%) that the Mid-day Meal programme helped to improve the						
	enrolment and improve the attendance in 39 schools (100%). It is unique contribution of MDM for						
	enduring learning.						
	ii) Improvement of social harmony						
	It was observed from all sample schools that there was improvement in social harmony due to MDM.						
	All the students take their meal together without any discrimination in caste and religion. So it is						
	concluded that there was social harmony in all the schools.						
	iii) Improvement of nutritional status of children due to MDM						
	In 36 schools (92.31%) variety in the food preparation, as given in prescribed menu such as rice, dal						
	and vegetables salad, sukadi, eggs, and fruits, was found in use in Mid-day Meal. It means						
	nutritional status improved because of the nutritious meal provided by the department. But no such						
	type of record was maintained by the schools or health department. So it is suggested to keep height						
	and weight record of each child quarterly to observe health of children.						
	Any other issues relevant to MDM implementation						
	Only rice was supplied to schools through FCI. Pulses, condiments Vegetables and other material						
	were provided by contracted agency so it helped to improve the quality of meal as well as reduce the						
	burden of teacher to purchase material from shop.						
	U.T of Dadra and Nagar Haveli has provided new menu throughout the schools, which contained						
	salad and vegetables daily. Eggs or bananas are given three days in a week and sukadi and lapsi is						
	included in menu. The material for it is provided through contracted agency in all schools.						
	Though U.T of Dadra and Nagar Haveli has appointed cook cum helpers as per the norms laid by the						
	Govt. of India. In addition to it 1 waterman and 1 sweeper was also appointed in each school by DNH authorities themselves.						
	U.T of Dadra and Nagar Haveli had provided many infrastructural facilities to the schools, which are						
	praiseworthy. However, most of the schools do not have kitchen shed. At present in most of the						
	schools, the food is prepared in spare classrooms, verandha, unused teacher quarters and under the						
	stair case etc but it is unsafe. Therefore, it is suggested to provide kitchen shed to each school as						
	early as possible.						
	In U.T of Dadra and Nagar Haveli district panchayat has provided R.O Plant for purifying drinking						
	water which contains quantity of 1000 to 2000 Littre's of capacity to some schools. It is						
	praiseworthy.						
	Excess rice was observed in schools 1) P.S. Tighra -75kg, 2) P.S.CPS Sivasa-350kg, 3) CPS Khanvel -						
	7500 kg, 4) P.S. Loharmal -100kg						

	10kg wheat flour and 8 kg ghee of expired date was found in P.S. Gujrati Borsapada, 10kg wheat
	flour of expired date in P.S. Gujarati Akalbara 8 kg expired dated wheat flour and 1 kg ghee was
	found in P.S. Khadipada, P.S. Patelpada (Dapada) 10 kg wheat flour of expired date.
	It was found in CPS Athola excessive food material was observed. Excess stock of rice (415 kg),
	Turdal -50kg, Ghee-25kg,Oil-25kg,wheat Flour -25kg, Chana-85kg.
	Excess stock was observed in CP.S. Marathi Sindoni Rice-50kg, Turdal-420kg, Lapsi 200kg, Ghee
	40kg, oil-80kg.
17	GRIEVANCE REDRESSAL MECHANISM
	i) Grievance Redresser Mechanism
	No any kind of redresses mechanism had observed in the district.
	ii) Toll free number at district / Block/ school level
	There was no Toll free number at district / Block/ school level in the UT. Up to MI visit, The DNH
	authorities admitted that the provision of toll free number will be provided very soon.

List of Schools with DISE code visited by MI (District – UT of D & NH)

SI. No.	Name of the school	Name of the Block	Primary/ Upper Primary School	DISE Code	Date of visit of the school	Please tick (√) the school where the nodal officer has visited
1	C.P.S. (Gujrathi Medium) Silvassa	Silvassa	UPS	26010107310	21 to 22/02/2015	✓
2	C.P.S (Hindi Medium) Silvassa	Silvassa	UPS	26010107311	20 to 21/02/2015	√
3	C.P.S (Marathi Medium) Silvassa	Silvassa	UPS	26010107312	21 to 22/02/2015	√
4	P.S. Kakadiya Falia Amli	Silvassa	PS	26010107211	20/02/2015	
5	P.S Patelfaliya	Silvassa	PS	26010107806	20/02/2015	
6	C.P.S Sili	Kilwani	UPS	26010100509	21 to 22/02/2015	✓
7	C.P.S. Athola	Kilwani	UPS	26010101201	21 to 22/02/2015	~
8	P.S Dhodhfalia	Kilwani	PS	26010101203	21/02/2015	
9	P.S. Parsipada	Kilwani	PS	26010101106	20/02/2015	
10	P.S. Holifalia	Kilwani	PS	26010101207	21/02/2015	
11	U.P.S. Dolara	Amboli	UPS	26010106001	23 to 24/02/2015	
12	C.P.S. Amboli	Amboli	UPS	26010103602	23 to 24/02/2015	
13	P.S Karajgaon Khadipada	Amboli	PS	26010105802	21/02/2015	
14	P.S Ghodeamba Kheradi	Amboli	PS	26010105905	23/02/2015	
15	P.S. Velugam Patelpada	Amboli	PS	26010103506	23/02/2015	√
16	C.P.S Morkhal	Randha	UPS	26010100601	23/02/2015	
17	U.P.S Akalbara	Randha	UPS	26010100901	23 to 24/02/2015	
18	P.S Borsapada	Randha	PS	26010100902	23/02/2015	✓
19	U.P.S Tighra	Dadara	UPS	26010100301	20 to 21/02/2015	
20	U.P.S Demani	Dadara	UPS	26010100201	20 to 21/02/2015	
21	U.P.S Karad	Rakholi	UPS	26010102501	23/02/2015	
22	P.S. Khadipada	Rakholi	PS	26010102204	23/02/2015	
23	C.P.S Kharadpada	Naroli	UPS	26010101601	25/02/2015	
24	U.P.S Bordanpada	Naroli	UPS	26010102805	25 to 26/02/2015	
25	P.S Pareshpada	Naroli	PS	26010102802	25/02/2015	
26	C.P.S Dapada	Dapada	UPS	26010103001	25 to26/02/2015	✓
27	P.S (Marathi) Khoripada	Dapada	PS	26010102901	26/02/2015	✓
28	P.S Patelpada	Dapada	PS	26010103402	26/02/2015	
29	C.P.S (Gujrati), Khanvel	Khanvel	UPS	26010103901	24 to 25/02/2015	
30	U.P.S Chikhaldapada	Khanvel	UPS	26010106305	24 to 25/02/2015	
31	P.S. Khutali Khathiyapada	Khanvel	PS	26010105502	24/02/2015	✓
32	K.G. B.V Khanvel	Khanvel	UPS	26010103910	23 to 24/02/2015	
33	U.P.S Kaucha	Dudhani	UPS	26010104701	24 to 25/02/2015	
34	P.S. Gavanpada	Dudhani	PS	26010105303	24/02/2015	✓
35	P.S Uplamedha	Dudhani	PS	26010104402	24/02/2015	✓
36	P.S. Ranpada	Dudhani	PS	26010104704	24/02/2015	
37	U.P.S Sindoni	Mandoni	UPS	26010106901	25 to 26/02/2015	
38	P.S. Loharmal	Mandoni	UPS	26010106905	25 to 26/02/2015	
39	P.S Murdolpada	Mandoni	PS	26010100402	25/02/2015	
40	P.S.Khokarpada	Mandoni	PS	26010106404	25/02/2015	